





### **CRITERION III**

**RESEARCH, INNOVATIONS AND EXTENSION** 

SESSION 2019-20 to 2023-24



**SSR** 

Key Indicator 3.4

Metrics 3.4.4

GOVT. M. H. COLLEGE OF HOME SCIENCE AND SCIENCE FOR WOMEN JABALPUR (M.P.)



### OFFICE OF THE PRINCIPAL

GOVT. M.H. COLLEGE OF HOME SCIENCE AND SCIENCE FOR WOMEN JABALPUR (M.P.)

NAAC Accredited "B+"

Tel No. 0761-4005716, 2407326

Fax No. 0761-4005716

Website: www.gmhcollege.nic.in

Email: principal@gmhcollege.nic.in

Date: 27 08 2024

### DECLARATION BY THE HEAD OF INSTITUTION

I certify that the data included in this Self-Study Report (SSR) are true to the best of my knowledge. This SSR is prepared by the institution after internal discussion and no part thereof has been outsourced.

Dr. Nandita Sarkar

PRINCIPAL

Boyt, M.H. College of PRINE CARAGO. Government Mahl. Gollege of Plome Science and Science for Women Jabalpur (M.P.)



### CAPTURING ARTIFICIAL INTELLIGENCE

IN PRESENT SCENARIO



Editor-In-Chief

Dr. Smita Pathak, Dr. Nidhi Choubey

**Deputy Editor** 

Mrs. Vishwashanti Parashar Dr. Sudipta Sanyal, Dr. Vijay Ku. Khare

Associate Editor

Mrs. Apoorva Soni, Mrs. Vibha Shripal Dr. Kusumlata Rajak

Editor

Dr. Arjun Shukla

mρ mahi Publication

### **INDEX**

S.N.	RESEARCH PAPER & AUTHOR'S	PAGE NO.
1.	ARTIFICIAL INTELLIGENCE USES IN TEXTILE INDUSTRIES Dr. Bhavana Sharma	01
2.	TRANSFORMING BIOTECH: UNLEASHING THE POWER OF AI IN INNOVATION Dr. Sadhana Kesharwani	04
3.	USE OF ARTIFICIAL INTELLIGENCE IN THE FIELD OF MEDICINAL PLANTS  Dr. Mrs. Anuradha Dave	08
4.	THE PROGNOSTIC IMPORTANCE OF ARTIFICIAL INTELLIGENCE IN DETERMINING BONE MINERAL DENSITY-A REVIEW Dr. Smita Pathak and Vibha Shripal	15
5.	NEUROBIOLOGY AND AI RESEARCH: AN OVERVIEW Shivanjali Tiwari <sup>1</sup> and Dr. Arjun Shukla <sup>2*</sup>	21
6.	ARTIFICIAL INTELLIGENCE (AI) AND BIOLOGY Dr. Preeti Khare	25
7.	A BRIEF OVERVIEW OF ARTIFICIAL INTELLIGENCE METHODS FOR PLANT DISEASE IDENTIFICATION Dr. Rajni Nigam	29
8.	EVOLUTION OF ARTIFICIAL INTELLIGENCE: TURNING SCIENCE FICTION TO REALITY  Dr. Shraddha Khapre and Dr. Arjun Shukla*	33
9.	ARTIFICIAL INTELLIGENCE (AI) IN PLANT SCIENCES RESEARCH: APPLICATION Dr. Rachna Pandey	35
10.	SUBJECTIVE AND OBJECTIVE ASSESSMENT OF MATAR-MILLET SPONGE CAKE  Mrs. Apoorva Soni <sup>1</sup> , Dr. Rajlakshmi Tripathi <sup>2</sup>	37
11.	IMPACT OF ARTIFICIAL INTELLIGENCE IN EDUCATION Dr. Geeta Choubey	42
12.	ARTIFICIAL INTELLIGENCE (AI) IN MEDICAL SCIENCE Mrs. Rashmi Singrore	45
13.	APPLYING AI ON ANIMALS : A VIEW Dr. Neelima Painkra	51
14.	ARTIFICIAL INTELLIGENCE IN BIOLOGICAL SCIENCES Dr. Neetu Soni	56
15.	A REVIEW ON ARTIFICIAL INTELLIGENCE (AI) Dr. Namrata Shrivastava	62
16.	SPAM FILTER SYSTEM: MACHINE LEARNING FOR EFFECTIVE SPAM DETECTION Aditi Singh Bais and Dr. Vimmi Pandey	65
17.	RECOMMENDER SYSTEM USING AI Amit Kumar Yaday	73

ISBN: 978-81-19492-71-8

18.	ARTIFICIAL INTELLIGENCE FOR TOXICITY PREDICTION: DRUG DISCOVERY PERSPECTIVE	77
10.	Ankur Omer	
19.	THE USE OF MACHINE LEARNING METHODS TO IDENTIFY CYBER BULLYING IN HINDI ENGLISH CODE MIX TEXT  Anurag Upadhyay <sup>1</sup> , Manish Maheshwari <sup>2</sup> , Sunita Dwivedi <sup>3</sup>	80
20.	AN INTRODUCTION TO ARTIFICIAL INTELLIGENCE "TRISM"  Dr. Rajkumar Goutam	86
21.	REVOLUTIONIZING EDUCATION: A COMPREHENSIVE EXAMINATION OF THE IMPACT OF AI TOOLS ON LEARNING EXPERIENCES  Dr. Rajul Jain and Harsharan Kaura	91
22.	HOW ARTIFICIAL INTELLIGENCE IS IMPACTING REAL LIFE EVERY DAY Farhat Parveen Ansari	95
23.	UNVEILING THE DYNAMICS OF ARTIFICIAL INTELLIGENCE : A COMPREHENSIVE ANALYSIS OF CURRENT TRENDS, CHALLENGES, AND IMPACT ON SOCIETY Kajal Mahawar	104
24.	AI AND ROBOTICS IN PRESENT SCENARIO IN INDIA Kalpana Gour	113
25.	PERFORMANCE ANALYSIS OF MULTIPLE CLASSIFIERS Khushbu Gupta	121
26.	AI APPROACHES FORPERSONALIZEDRECOMMENDER SYSTEMS Abhilasha Sankari, Dr. Shraddha Masih, Dr. Maya Ingle	133
27.	PREDICTION OF CARDIOVASCULAR DISEASES USING DATA MINING TECHNIQUES  Mrs. Shradha Soni	139
28.	A REVIEW OF MACHINE LEARNING TECHNIQUES FOR PREDICTION OF BREAST CANCER Ms. Arifa Anjum	146
29.	THE IMPACT OF INFORMATION TECHNOLOGY ON THE HEALTH INDUSTRY Mrs. Priti Talwarkar	159
30.	BLOCKCHAIN-POWERED PRIVACY IN ELEARNING: AN EXPLORATION OF ZERO-KNOWLEDGE PROOFS Saroj Junghare	165

ISBN: 978-81-19492-71-8



**Dr. Sadhana Kesharwani** is an accomplished Zoology educator with 38 years of experience teaching undergraduate and postgraduate classes, specializing in cell biology and limnology. Currently serving as the Head of the Department of Zoology & Biotechnology at Government M.H. College of Home Science and Science, Jabalpur. Author of three books on Zoology and Biotechnology and "Narmada Rupayan" to fulfill her spiritual inclination. Recipient of esteemed accolades such as Environmentalist of the Year 2011 by NESA, New Delhi, Eminent Biotechnologist Award 2023 by ABRF, Prayagraj, Excellent Teacher Award 2023 by Election Commission Sweep, Jabalpur and

Best Worker 2022 for Academic and Curricular Activities by All India Women's Conference, Jabalpur. Honored with F.S L.Sc and F.A.B.R.F fellowships. As a Research mentor, she has guided five Ph.D. students, with 03 successfully completing their degrees. Her prolific research output includes 70 papers published in national and international journals, along with numerous oral presentations & Participations in seminars and workshops. She serves as Editor/Associate Editor for various journals and magazines.

**Dr. Arjun Shukla** is Faculty of the Department of Zoology, Govt. M.H. College of Home Science, Jabalpur (M.P.). Dr. Arjun has significantly contributed in the field of Zoological Science. He has worked on the Fauna of Jabalpur on Narmada River. He has done his research on Biomonitoring study of River Narmada in Jabalpur region with special reference to Benthic Macroinvertebrates. Dr. Arjun wrote a book Narmada Nadi nahi Sabhyata, Scientific Confluence of River Narmada, Navaratrismriti, Narmada Smriti, Science for People and People for Science, Odonata: a Scientometric study, Butterfly: Beauty of Jabalpur and The Journey of Entomology. Dr. Arjun has received 14 World Records. viz. He has published 104 International



Research/Review Papers, 111 Research abstracts and wrote about his study in 28 National Science magazines, 12 Book Chapter and 09 Books. After a brilliant academic career he got 115 Awards/Appreciation and 23 Honorary Fellowships in Science discipline, He was honored by Bharat Shree, Bharat Bhushan, Vigyan Shree, Narmada Ratna, Vigyan Ratna, Paryavaran Ratna, Paryavaran Shri, Fame Icon Award, Asia's Top 50 Researcher Award, Environmentalist of the Year, International Young Entomologist Award, International Life time Best Researcher Award and The Golden Start Icon Award. He was appointed as the chairman of Jabalpur division of National Society of India ESW Society (Environment and Welfare), while he was appointed as editor of International Magazine Research Review as well as a subject expert and Chief guest in many institutes to aware students about his research. Dr. Arjun has been organizing Grand Garba on Navratri with Tripuri Times for four years.



© Copyright Author


All rights reserved. No part of this book may be reproduced, stored in a retrieval system, or transmitted, in any form by any means, electronic, mechanical, magnetic, optical, chemical, manual, photocopying, recording or otherwise, without the prior written consent of its writer.



MAHI PUBLICATION

153, Bariya Street, Nr.Shree Swaminarayan Mandir Ambli, Dholera, Gujarat, Ahmedabad-382463





GOVT. M.H. COLLEGE OF HOME SC. & SC. FOR WOMEN (AUTO), JABALPUR (M.P.)



### FEBRUARY: 2024

ISBN: 978-81-970910-3-2 MAHI PUBLICATION AHMEDABAD PRICE: 350.00



Editor-In-Chief

0

又

**Dr. Sadhana Kesharwani** 

Deputy Editor
Dr. Arjun Shukla



### **INDEX**

S.N.	RESEARCH PAPER & AUTHOR'S	PAGE NO.
1.	EVALUATION OF ODONATA AND LEPIDOPTERA DIVERSITY AND CURRENT SITUATION IN THE NARMADA BASIN OF JABALPUR (M.P.)  Dr. SADHANA KESHARWANI	01
2.	THE USE OF INSECTS IN THE INVESTIGATION OF HOMICIDE AND UNTIMELY DEATH: A STUDY ON THE BASIS OF FORENSIC SCIENCE  Mrs. RASHMI SINGRORE	09
3.	IMPLICATIONS OF WQI AND BENTHIC MACROINVERTEBRATES BASED INDICES FOR POLLUTION ASSESSMENT OF NARMADA RIVER IN JABALPUR (M.P.) Dr. ARJUN SHUKLA	14
4.	STUDIES ON THE TOXICITY OF SOME CHEMICAL FERTILIZERS ON REPRODUCTIVE CYCLE OF FRESH WATER TELEOST CHANNA PUNCTATUS  Dr. NAMRATA SHRIVASTAVA	26
5.	A STUDY ON ADULTERATION OF RAW MILK FROM LOCAL VENDORS IN JABALPUR DISTRICT (M.P.)  Dr. NEETU SONI	30
6.	BEHAVIORAL STRESS AND PHYSICO-CHEMICAL PROPERTIES OF BETWA RIVER, VIDISHA (M.P.) INDIA Dr. VARSHA JAIN	34
7.	EFFICIENCY OF CUSTARD APPLE SEED (ANNONA SQUAMOSA), TURMERIC (CURCUMA LONGA) AS SEED PROTECTANT AGAINST CALLOSOBRUCHUS MACULATUS (COLEOPTERA BRUCHIDAE)  Dr. SUJA SUKUMARAN	36
8.	A SURVEY REPORT ON LEPIDOPTERA (RHOPALOCERA) IN JABALPUR REGION (M.P.)  Dr. SHRADDHA KHAPRE	39
9.	BIOPROCESS ENGINEERING: OPPORTUNITIES & CHALLENGES IN PRESENT SCENARIO  Dr. TILOTTAMA CHOUDHURY	49
10.	STUDY OF VARIOUS PHYSICO-CHEMICAL PARAMETERS OF KALIASOT RESERVOIR, BHOPAL (M.P) Mrs. AMRITA SINGH JADHAV	54
11.	REVIEW: FUNDAMENTALS OF CRISPR-CAS TECHNOLOGY Ms. SANDHYA MISHRA	57
12.	FISH HEALTH AND DISEASES : A REPORT Mrs. CHITRA MARAVI	63
13.	AN OVERVIEW ON SERICULTURE AS A PROFIT-BASED INDUSTRY IN INDIA  Mrs. RITU RAMRANI ACHHARYA & Dr. SADHANA KESHARWANI	67





**Dr. Sadhana Kesharwani** is a Professor and Head, Department of Zoology & Biotechnology. She has received the prestigious Award Environmentalist of the year, Eminent Biotechnologist, Excellent Teacher, FSLSC fellowships and published over 70 Research Papers/Articles, 04 Books at the National and International levels. Dr. Sadhana has attended/presented research at over 70 above Conferences, Seminars, Workshops and has given several invited speeches. She has guided 05 Ph.D students, with three successfully completing their degrees.

**Dr. Arjun Shukla** is Faculty of the Department of Zoology, Govt. M.H. College of Home Science, Jabalpur (M.P.). Dr. Arjun has significantly contributed in the field of Zoological Science. Dr. Arjun has received 14 World Records. viz. He has published 104 International Research/Review Papers, 111 Research abstracts and wrote about his study in 28 National science magazines, 13 Book Chapter and 09 Books. After a brilliant academic career he got 115 Awards/Appreciation and 23 Honorary Fellowships in Science discipline. He has attended about 180 conferences and delivered several invited talks.



N

0

0

3

20

<mark>大</mark>

S

H

0

Z

刀

S

S

D

0

S



**Dr. Shraddha Khapre** is Faculty of the Department of Zoology, Govt. M.H. College of Home Science, Jabalpur. She has worked on Systematic studies of Lepidoptera. She has received many prestigious awards, 05 fellowships and has published about 17 Research abstract and 08 Research articles 05 Magazines, 02 Book Chapter, 02 Research Book in reputed National and International (Web of Science) Journals. She was also honoured by the Young Scientist Award, Vigyan Ratna, Bharat Shiksha Gaurav Puraskar. She has attended about 35 conferences/workshops and delivered several invited talks.

Mrs. Rashmi Singrore is Assistant Professor of the Department of Zoology. Mrs. Rashmi has made significant contributions to Biological Science. She has received prestigious Fellowship Award F.S.L.S.C Satna and F.R.E.S London. Mrs. Rashmi has attended/presented research at over 25 Conferences, Seminars & Workshop. She is an active Life Member of the Asian Biological Research Foundation, Prayagraj, U.P. and International foundation for Environment and Ecology, Kolkata.





© Copyright Author

All rights reserved. No part of this book may be reproduced, stored in a retrieval system, or transmitted, in any form by any means, electronic, mechanical, magnetic, optical, chemical, manual, photocopying, recording or otherwise, without the prior written consent of its writer.



MAHI PUBLICATION

153, Bariya Street, Nr.Shree Swaminarayan Mandir Ambli, Dholera, Gujarat, Ahmedabad-382463



### JANUARY: 2024

ISBN: 978-81-19492-83-1 MAHI PUBLICATION AHMEDABAD PRICE: 350.00

### CYBERTAXONOMY AND REVISIONARY SYSTEMATICS

QR CODE SYSTEM IMPLEMENTATION IN MUSEUM SPECIMENS FOR TAXONOMY'S INTEGRATIVE FUTURE



Associate Editor
Mrs. Rashmi Singrore





### 



Chief Patron

Dr. SANTOSH JATAV

ADDL. Director HED

Jabalpur (M.P.).



Patron

Dr. NANDITA SARKAR

Principal, Govt. M.H. College of
Home Science, Jabalpur (M.P.)



उद्य

शिक्षा

出?

कॅरियर

परामर्श

पूर्व

प्रेरकीकरण

8

**H**gcd

Convenor

Dr. SADHANA KESHARWANI

Professor and Head

Department of Zoology & Biotech.



Co-ordinator
Mrs. RASHMI SINGRORE
Assistant Professor
Department of Zoology



Organizer &
Technical Expert

Dr. ARJUN SHUKLA Faculty, Department of Zoology



© Copyright Autho

All rights reserved. No part of this book may be reproduced, stored in a retrieval system, or transmitted, in any form by any means, electronic, mechanical, magnetic, optical, chemical, manual, photocopying, recording or otherwise, without the prior written consent of its writer.



MAHI PUBLICATION

153, Bariya Street, Nr.Shree Swaminarayan Mandir Ambli, Dholera, Gujarat, Ahmedabad-382463



**MAY: 2024** 

ISBN: 978-81-973780-2-7 MAHI PUBLICATION AHMEDABAD PRICE: 300.00

### NATIONAL WEBINAR

उच्च शिक्षा में कॅरियर परामर्श एवं प्रेरकीकरण का महत्व importance of career counseling and motivation in higher education 22 May 2024



Govt. M.H. College of Home Science and Science for Women, Jabalpur (M.P.)





Department of Zoology and Biotechnology and Under Aegis of IQAC



SPONSORED BY

Department of Higher Education Govt. of Madhya Pradesh

Editor-In-Chief Dr. Sadhana Kesharwani

Deputy Editor
Dr. Arjun Shukla
Mrs. Rashmi Singrore





### **INDEX**

S.N.	ABSTRACT & AUTHOR'S	PAGE NO.
1.	ANALYSIS OF THE INDIAN NATIONAL EDUCATION POLICY 2020 Dr. RITA BHANDARI	01
2.	ROLE OF CAREER GUIDANCE AND MOTIVATION IN HIGHER EDUCATION  ALKA VARSHNEY <sup>1</sup> , Dr. DUSHYANT KUMAR SHARMA <sup>2</sup> and Dr. ABHA VARSHNEY <sup>3</sup>	02
3.	उच्च शिक्षा अंभ्रथानों में मार्गदर्शन औव पवामर्श भेवा केंद्र का मूल्यांकन डॉ. साधना केशरवानी	03
4.	NATIONAL EDUCATION POLICY 2020 : WHAT IS IN IT FOR A STUDENT, A PARENT, A TEACHER, OR US?  Mr. SAKET MISHRA	04
5.	INDIA: EMPLOYABILITY AND HIGHER EDUCATION  Dr. ABHA TIWARI	05
6.	NEW EDUCATION POLICY 2020 OF INDIA: A THEORETICAL ANALYSIS  Dr. PREETI KHARE	06
7.	AI BASED MODE OF NEW EDUCATION SYSTEM IN TECHNICAL SUPPORT Mr. SAMRAT BOSE	07
8.	CAREER COUNSELLING AND MOTIVATION IN HIGHER EDUCATION Dr. ANURADHA DAVE	08
9.	उभवते वयक्कों की उच्च शिक्षा औव कैवियव विकास अनुभव डॉ. अर्चना गुप्ता	09
10.	ANALYSIS OF IMPACT OF NEP 2020 ON HIGHER EDUCATION Mrs. RASHMI SINGRORE	10
11.	THE CURRENT SCENARIO OF HIGHER EDUCATION SYSTEM IN INDIA Dr. ARJUN SHUKLA	11
12.	IMPACT OF NEW EDUCATION POLICY 2020 ON HIGHER EDUCATION Dr. SHRADDHA KHAPRE	12
13.	भावत में उच्च शिक्षा की वर्तमान वितिधि शिवांजिल तिवारी एवं डॉ. अर्जुन शुक्ला	13
14.	IMPACT OF ICT IN RURAL DEVELOPMENT Dr. SONA DUBEY	14
15.	ICT FOR DIFFERENT ASPECTS OF RURAL DEVELOPMENT Dr. VARSHA JAIN and Dr. NEETU SONI	15
16.	INFORMATION AND COMMUNICATION TECHNOLOGY IN EDUCATION Dr. VIJAYA SHRIVASTAVA KAUSHAL	16
17.	CAREER COUNSELING IN HIGHER EDUCATION AND IMPORTANCE OF MOTIVATION  Mrs. DEEPA BANSAL	17

### NATIONAL WEBINAR उच्च शिक्षा में कॅरियर परामर्श एवं प्रेरकीकरण का महत्व IMPORTANCE OF CAREER COUNSELING AND MOTIVATION IN HIGHER EDUCATION



18.	भावत में उच शिक्षा संस्थानों के लिए मूल्यांकन – विवेचना श्रीमती अपूर्वा सोनी	18
19.	आधुनिक भावत में नई शिक्षा नीति शिवांजलि तिवारी	19
20.	IMPORTANCE OF CAREER COUNSELING AND MOTIVATION IN HIGHER EDUCATION  Dr. NAMRATA SHRIVASTAVA	20
21.	NEW EDUCATION POLICY 2020TO MEET THE CHANGING NEEDS OF SOCIETY  Dr. TILOTTAMA CHOUDHURY	21
22.	ग्रामीण क्षेत्र में शिक्षा के लिए भूचना औद संचाद प्रौद्योगिकी श्रीमती चित्रा मरावी	22
23.	ऑनलाइन शिक्षा में कवियद काउंसलिंग श्रीमती प्रियंका त्रिपाठी	23
24.	EDUCATION & INDIAN HERITAGE  Ms. JUHI SONI	24
	FULL PAPER & AUTHOR'S	
25.	A REVIEW ON CAREER COUNSELLING Dr. SHAMPA JAIN	25
26.	QUALITY OF HIGHER EDUCATION : A VIEW Dr. SUNITA SHARMA	28
27.	RECENT TRENDS IN HIGHER EDUCATION : AN OVERVIEW  Dr. GEETANJALI PALIWAL	31
28.	THE EVOLUTION OF HIGHER EDUCATION IN INDIA Dr. PREETI KHARE	34
29.	NEP-2020- AN INDIA CENTRIC EDUCATION SYSTEM <sup>1</sup> SMITA PATHAK AND <sup>2</sup> VIBHA SHRIPAL	37
30.	INNOVATIONS IN THE EDUCATION SECTOR  Dr. SADHANA KESHARWANI	40
31.	GUIDANCE AND COUNSELLING IN FASHION DESIGNING Dr. REENA BHAIRAM	43
32.	CAREER COUNSELING IN HIGHER EDUCATION : A CRUCIAL COMPONENT FOR STUDENT SUCCESS  Dr. GEETA CHOUBEY	47
33.	HIGHER EDUCATION IN INDIA: ISSUES AND CHALLENGES  Dr. RAJNI NIGAM	49
34.	IMPACT OF ICT ON RURAL EDUCATION IN DIGITAL ERA Dr. RACHNA PANDEY	55
35.	IMPACT OF INFORMATION AND COMMUNICATION TECHNOLOGY (ICT)  Dr. ARJUN SHUKLA	58

### NATIONAL WEBINAR उच्च शिक्षा में कॅरियर परामर्श एवं प्रेरकीकरण का महत्व IMPORTANCE OF CAREER COUNSELING AND MOTIVATION IN HIGHER EDUCATION




36.	THE ROLE OF MOTIVATION: STUDENTS TO LEARN KALPANA GOUR and AARTI CHOUKSEY	61
37.	STATUS OF HIGHER EDUCATION IN INDIA Mrs. VANDANA ARNOLD	64
38.	कैवियव मार्गदर्शन औव सहायता में उच शिक्षा संस्थानं की भूमिका डॉ. श्रद्धा खापरे	67
39.	TECHNICAL EDUCATION  FARHAT PARVEEN ANSARI	69
40.	शिक्षा में प्रौद्योगिकी का इतिहास और उद्देश्य शिवांजलि तिवारी	74
41.	THE IMPORTANCE OF CAREER COUNSELLING IN TODAY'S TIME KALPANA GOUR	76

Editor-In-Chief Dr. Sadhana Kesharwani

> Deputy Editor Dr. Arjun Shukla Mrs. Rashmi Singrore

**First Edition** 

### MEDICINAL CHEMISTRY



Dr. Jaidev Kumar

Dr. Nisha Singh

Dr. Mangilal Chouhan

Dr. Santosh Kumar Nathsharma



AG PUBLISHING HOU

An ISO 9001:2015 Certified Com

### An Introduction to GREEN CHEMISTRY



Dr. Jaidev Kumar presently working as Assistant Professor, Department of Chemistry in Hariom Saraswati (P.G.) College, Dhanauri, Haridwar (Uttarakhand). Dr. Kumar has been completed M.Phill degree from Dr. B. R. Ambedkar University, Agra and was awarded Ph.D degree in Chemistry from C.C.S. University, Meerut. He has 18 Research Papers published in National, International Journals (Scopus indexing) and also 25 Patent to his credit. 14 Abstracts has also been published in various National/International Seminars and participated in more than 500 National and International Webinars. He has already written 21 books in Chemistry. Dr Kumar has also the honor of being the life member of various academic bodies. Dr Kumar is also a MBA (H.R), M.Phil (Management), MA (Sociology), MLib. and B.Ed. Degree holder.



Dr Sandeep Sirohi, currently working as Assistant Professor at Department of Botany, Hariom Saraswati P.G. College, Dhanauri (A Govt. Aided College). Haridwar, Uttarakhand, India. He has obtained his M.Sc. degree in Botany from Chanudhary Charan Singh University Campus, Meerut and M.Tech. degree in Applied Botany from Indian Institute of Technology (IIT), Kharagpur. He has qualified NET-JRF and completed his Ph.D. degree in the field of Biotechnology. He has successfully completed various certificate courses from International Universities. He has more than one and half decade of teaching and research experience, He published more than 42 research papers in reputed National and International journals (Scopus Indexing). He has contributed many Book and Book chapters as author and co-author. He has completed one Major Research project sponsored by Govt. funding agency and also involved in various projects He has filled 05 Patents, out of which 04 are published. He is the Lifetime Membership of International Society for Research and Development (ISRD), London, United Kingdom.



Dr. Nisha Singh, Born in district Rewa (M.P.) completed PhD in chemistry 2019 from the Research Institute government science college Jabalpur and MSc in chemistry 2011 from Government Girls College Rewa MP, 5 year teaching experience, presently working as an guest lecturer in the department of Higher Education Bhopal Madhya Pradesh and presently posted in the department of chemistry in government MH College of Home Science and Science for Women Jabalpur MP, autonomous. 06 research paper published in reputed journal, 01 patent are also published. 04 abstract has also been published and 01 book published in Medicinal Chemistry at national level.



Dr. Sanjay Kumar Singh is currently Professor, Chemistry at Department of Applied Sciences and Humanities, Institute of Engineering and Technology, Lucknow. He obtained his M.Sc. degree from Allahabad University in 1987 and completed his Ph.D. degree in 1993. He has been teaching courses on Engineering Chemistry, Applied Chemistry, Environment and Ecology at B.Tech. level for more than 32 years. He has published more than 88 research papers/articles in reputed journals, 04 Patents and 15 Text books on Engineering Chemistry, Chemistry and Environment & Ecology. Currently he is Chairman BoS of Engineering Chemistry, Environment & Ecology at Dr.APJ Abdul Kalam Technical University, Lucknow. His interest areas are Engineering Chemistry, Applied Chemistry, Environmental Science, Energy and Synthesis.

Dr. Jaidev Kumar, Dr. Sandeep Sirohi Dr. Nisha Singh, Dr. Sanjay Kumar Singh

CHEMISTR

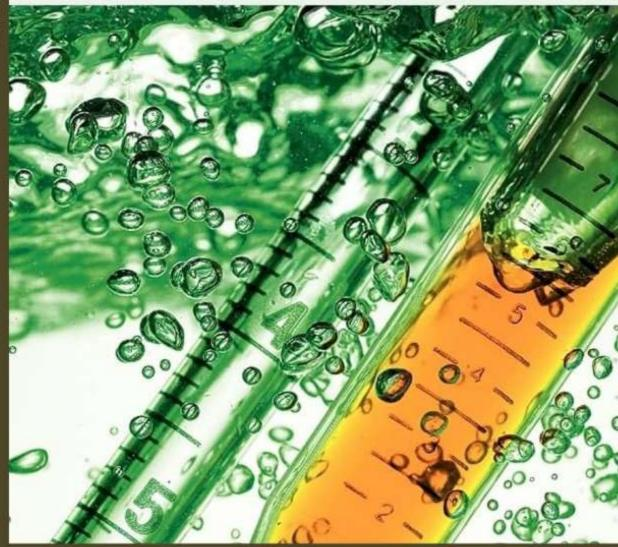
PEN

An Introduction to

A Text Book of

### An Introduction to GREEN CHEMISTRY

Dr. Jaidev Kumar | Dr. Sandeep Sirohi Dr. Nisha Singh | Dr. Sanjay Kumar Singh



Publisher Name

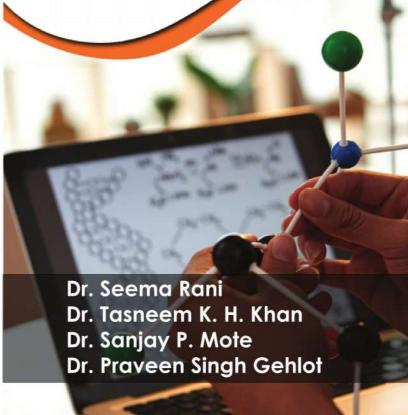
ISBN No.

**First Edition** 

**First Edition** 

### AN INTRODUCTION TO ANALYTICAL CHEMISTRY

AN INTRODUCTION TO ANALYTICAL CHEMISTRY





Dr. Sadhana Kesharwani is an accomplished Zoology Educator with 38 years of experience teaching undergraduate and postgraduate classes, specializing in cell biology and limnology. Currently serving as the Head of the Department of Zoology and Biotechnology at Government M.H. College of Home Science and Science, Jabalpur. Author of three books on Zoology and Biotechnology, and "Narmada Rupayan" to fulfill her spiritual inclination. Recipient of esteemed accolades such as Environmentalist of the Year 2011 by NESA New Delhi, Best Worker 2022 for Academic and Curricular Activities by All India Women's Conference, Jabalpur, Eminent Biotechnologist Award 2023 by ABRF Prayagraj, Excellent Teacher Award 2023 by Election Commission.

Sveep, Jabalpur. Honored with F.S L.Sc and F.A.B.R.F fellowships. As a Research mentor, She has guided 05 Ph.D. Students, with three successfully completing their degrees. Her Prolific research output includes 72 Papers published in national and international journals, along with numerous oral Presentations and Participations in seminars and workshops. She serves as Editor/Associate Editor for various Journals and Magazines.

**Dr. Arjun Shukla** is Faculty of the Department of Zoology, Govt. M.H. College of Home Science, Jabalpur (M.P.). Dr. Arjun has significantly contributed in the field of Zoological Science. He has worked on the Fauna of Jabalpur on Narmada River. He has done his research on Biomonitoring study of River Narmada in Jabalpur region with special reference to Benthic Macroinvertebrates. Dr. Arjun wrote a book titled Narmada Nadi nahi Sabhyata, Scientific Confluence of River Narmada, Navaratrismriti, Narmada Smriti, Science for People and People for Science, Odonata: a Scientometric study, Butterfly: Beauty of Jabalpur and The Journey of Entomology. Dr. Arjun



0

N

has received 14 World Records. viz. He has published 104 International Research/Review Papers, 116 Research abstracts and wrote about his study in 30 National Science magazines, 13 Book Chapter and 10 Books. After a brilliant academic career he got 105 Awards/Appreciation and 23 Honorary Fellowships in Science discipline, he was honored by Bharat Shree, Bharat Bhushan, Vigyan Shree, Narmada Ratna, Vigyan Ratna, Paryavaran Ratna, Paryavaran Shri, Fame Icon Award, Asia's Top 50 Researcher Award, Environmentalist of the Year, International Young Entomologist Award, International Life time Best Researcher Award and The Golden Start Icon Award. He appointed as the chairman of Jabalpur division of National Society of India ESW Society (Environment and Welfare), he appointed as editor of International Magazine Research Review as well as a Subject expert and Chief guest in many institutes to aware students about his research. Dr. Arjun has been organizing a grand Garba on Navratri in collaboration with Tripuri Times since 2017.



© Copyright Author

All rights reserved. No part of this book may be reproduced, stored in a retrieval

control of the reserved of the part of the par

All rights reserved. No part of this book may be reproduced, stored in a recreasisystem, or transmitted, in any form by any means, electronic, mechanical, magnetic, optical, chemical, manual, photocopying, recording or otherwise, without the prior written consent of its writer.



MAHI PUBLICATION
153, Bariya Street, Nr.Shree Swaminarayan Mandir Ambli, Dholera, Gujarat, Ahmedabad-382463

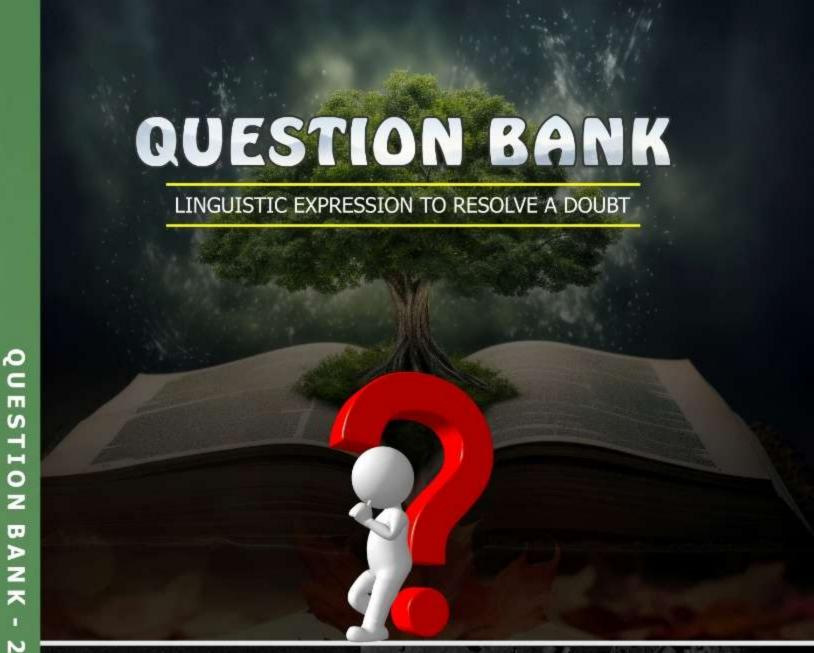


DEPARTMENT OF ZOOLOGY & BIOTECHNOLOGY GOVT. M.H. COLLEGE OF HOME SC. & SC. FOR WOMEN (AUTO), JABALPUR (M.P.)




MARCH: 2024

ISBN: 978-81-973780-1-0 MAHI PUBLICATION AHMEDABAD PRICE: 300.00



Editor-In-Chief Dr. Sadhana Kesharwani

Deputy Editor
Dr. Arjun Shukla





### **INDEX**

S.N.	RESEARCH PAPER & AUTHOR'S	PAGE NO.
1.	HUMAN HEALTH AND DISEASE Dr. SADHANA KESHARWANI	01
2.	VITAMINS: TYPES, SOURCES AND FUNCTION Mrs. RASHMI SINGRORE	08
3.	ECOLOGY AND ENVIRONMENT Dr. ARJUN SHUKLA	18
4.	<b>DEVELOPMENTAL BIOLOGY</b> Dr. NAMRATA SHRIVASTAVA	28
5.	CELL SIGNALING AND CELL COMMUNICATION Dr. NEETU SONI	40
6.	INHERITENCE BIOLOGY Dr. VARSHA JAIN	45
7.	COMPARATIVE ANATOMY OF VERTEBRATES  Dr. SUJA SUKUMARAN	53
8.	CELL SIGNALING Dr. SHRADDHA KHAPRE	60
9.	MOLECULES & THEIR INTERACTION  Dr. TILOTTAMA CHOUDHURY	67
10.	HUMAN PHYSIOLOGY Mrs. AMRITA SINGH JADHAV	75
11.	BIOENERGETICS AND BIOMOLECULES Ms. SANDHYA MISHRA	82

Editor-In-Chief **Dr. Sadhana Kesharwani** 

> Deputy Editor **Dr. Arjun Shukla**





### © Copyright Author

All rights reserved. No part of this book may be reproduced, stored in a retrieval system, or transmitted, in any form by any means, electronic, mechanical, magnetic, optical, chemical, manual, photocopying, recording or otherwise, without the prior written consent of its writer.



### MAHI PUBLICATION

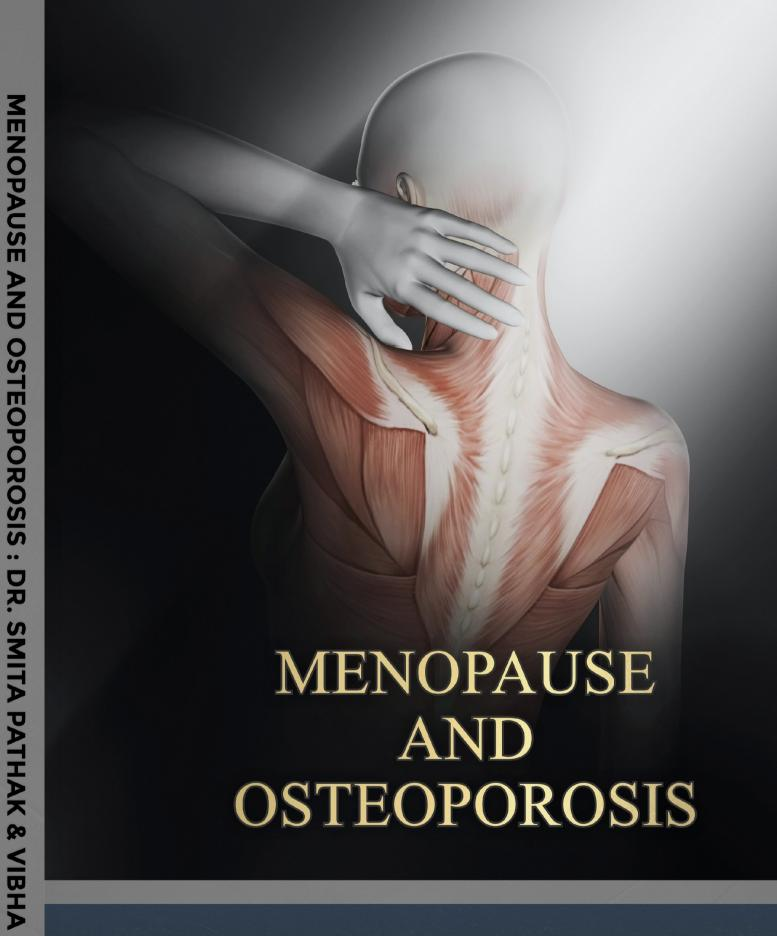
153, Bariya Street, Nr.Shree Swaminarayan Mandir Ambli, Dholera, Gujarat, Ahmedabad-382463



SHRIPAL

### MAY: 2024

ISBN: 978-81-976000-6-7 MAHI PUBLICATION AHMEDABAD PRICE: 250.00




### Author


Dr. Smita Pathak Vibha Shripal





### Book Publication


### NATIONAL AND INTERNATIONAL































DEPARTMENT OF ZOOLOGY AND BIOTECHNOLOGY



Dr. Anuradha Dave is a distinguished academician serving as the Professor and Head of the Department of Botany and Microbiology at Government M.H. College for Science for Women in Jabalpur. Her academic journey is marked by notable qualifications including B.Sc, M.Sc, M.Phil, and Ph.D, with a specialization in Plant Pathology. Dr. Dave is recognized as a subject expert in Genetics and Biotechnology, with an impressive teaching experience spanning 38 years at both undergraduate and postgraduate levels. She commenced her career as an Assistant Professor on April 19, 1986. With a robust research background, Dr. Dave has contributed significantly to her field with over 20 research papers and book chapters published in various national and international journals. She has also presented more than 15

papers orally in seminars, workshops, conferences, and webinars. Dr. Dave has mentored numerous postgraduate (Microbiology) students in their dissertation work and guided two young scientist research scholars and participants of Youth Scientists Fellowship schemes. Additionally, she has served as Chief Editor/Assistant Editor for various journals and magazines. Dr. Dave's commitment to academic excellence extends beyond research and teaching. She has completed two Minor projects with MPCOST Bhopal, currently supervises one Ph.D. student, and has organized numerous seminars, webinars, workshops, and lecture series.

**Dr. Pranita Bhatele** is a faculty in the Department of Botany and Microbiology, Govt. M.H College of Home Science and Science for Women (Auto.), Jabalpur, M.P. She has a Ph.D. in Plant Molecular Biology from Department of Biotechnology, Indian Institute of Technology, Roorkee, Uttarakhand in 2012. Molecular Biology and Bioinformatics are her areas of specialization. Previously worked as Assistant Professor under College Code 28 in the Department of Biotechnology in Mata Gujri Mahila Mahavidyalaya, Jabalpur for a period of 5 years. She has also served as the Head of the Department from 2019 to 2021. She is a recipient of JNCASR summer research fellowship, 2005, Summer research fellowship of Indian National Science Academies, 2018 and CSIR-SRTP, 2020. She has also been writing Current Science



四

0

D

Z

~

3

S

Reports for Current Science Journal. She has a 72 Google Scholar citations. She has qualified National level exams like CSIR NET-LS (2017), ASRB NET (2018) DBT-JRF (2007) and MP-SLET (2018).



**Dr. Richa Gumasta** is a faculty in the Department of Botany and Microbiology, Govt. MH College of Home Science and Science for Women (Auto.), Jabalpur, M.P. She has a Ph.D. in Biotechnology from Rani Durgavati Vishwavidyalaya Jabalpur. She has qualified National level exams like CSIR NET 2022 (Life Science), ASRB-ICAR NET 2018 (Agriculture biotechnology), GATE-2020, 2021 (Life Science). She has also delivered lectures on Career guidance and National level exams in Govt. Colleges. She is having 38 citations for national and international publications in Google scholar. She is a recipient of Fellowship for Training of Young Scientist (FTYS) in 33rd M.P. Young Scientist - MPCOST, Bronze medal for poster presentation in National workshop organised by State Government and ZSI (2024).



### © Copyright Author

All rights reserved. No part of this book may be reproduced, stored in a retrieval system, or transmitted, in any form by any means, electronic, mechanical, magnetic, optical, chemical, manual, photocopying, recording or otherwise, without the prior written consent of its writer.



MAHI PUBLICATION

153, Bariya Street, Nr.Shree Swaminarayan Mandir Ambli, Dholera, Gujarat, Ahmedabad-382463




### MAY: 2024

ISBN: 978-81-973780-8-9 MAHI PUBLICATION AHMEDABAD PRICE: 300.00



Editor-In-Chief Dr. Anuradha Dave

Associate Editor
Dr. Pranita Bhatele, Dr. Richa Gumasta



**Dr. Anuradha Dave** is a distinguished academician serving as the Professor and Head of the Department of Botany and Microbiology at Government M.H. College for Science for Women in Jabalpur. Her academic journey is marked by notable qualifications including B.Sc, M.Sc, M.Phil, and Ph.D, with a specialization in Plant Pathology. Dr. Dave is recognized as a subject expert in Genetics and Biotechnology, with an impressive teaching experience spanning 38 years at both undergraduate and postgraduate levels. She commenced her career as an Assistant Professor on April 19, 1986. With a robust research background, Dr. Dave has contributed significantly to her field with over 20 research papers and book chapters published in various national and international journals. She has also presented more than 15 papers orally in seminars, workshops, conferences, and webinars. Dr. Dave has mentored numerous postgraduate (Microbiology) students in their dissertation work and guided two young scientist research scholars and participants of Youth Scientists Fellowship schemes. Additionally, she has



served as Chief Editor/Assistant Editor for various journals and magazines. Dr. Dave's commitment to academic excellence extends beyond research and teaching. She has completed two Minor projects with MPCOST Bhopal, currently supervises one Ph.D. student, and has organized numerous seminars, webinars, workshops, and lecture series.





All rights reserved. No part of this book may be reproduced, stored in a retrieval system, or transmitted, in any form by any means, electronic, mechanical, magnetic, optical, chemical, manual, photocopying, recording or otherwise, without the prior written consent of its writer.



153, Bariya Street, Nr.Shree Swaminarayan Mandir Ambli, Dholera, Gujarat, Ahmedabad-382463



9

ш

MAY : 2024

ISBN: 978-81-974907-0-5 MAHI PUBLICATION AHMEDABAD PRICE: 300.00

A DEPARTMENTAL MAGAZINE



**Editor-In-Chief** Dr. Anuradha Dave

mahi Publication



**Dr.** Anuradha Dave is a distinguished academician serving as the Professor and Head of the Department of Botany and Microbiology at Government M.H. College for Science for Women in Jabalpur. Her academic journey is marked by notable qualifications including B.Sc. M.Sc, M.Phil, and Ph.D, with a specialization in Plant Pathology. Dr. Dave is recognized as a subject expert in Genetics and Biotechnology. with an impressive teaching experience spanning 38 years at both undergraduate and postgraduate levels. She commenced her career as an Assistant Professor on April 19, 1986. With a robust research background, Dr. Dave has contributed significantly to her field with over

20 research papers and book chapters published in various national and international journals. She has also presented more than 15 papers orally in seminars, workshops, conferences, and webinars. Dr. Dave has mentored numerous postgraduate (Microbiology) students in their dissertation work and guided two young scientist research scholars and participants of Youth Scientists Fellowship schemes. Additionally, she has served as Chief Editor/Assistant Editor for various journals and magazines. Dr. Dave's commitment to academic excellence extends beyond research and teaching. She has completed two Minor projects with MPCOST Bhopal, currently supervises one Ph.D. student, and has organized numerous seminars, webinars, workshops, and lecture series.





All rights reserved. No part of this book may be reproduced, stored in a retrieval system, or transmitted, in any form by any means, electronic, mechanical, magnetic, optical, chemical, manual, photocopying, recording or otherwise, without the prior written consent of its writer.







153, Bariya Street, Nr.Shree Swaminarayan Mandir Ambli, Dholera, Gujarat, Ahmedabad-382463



Ш

S

0

Z

W

>

Z

大

四 0

Z ~

Z U

3

0 N

0 四

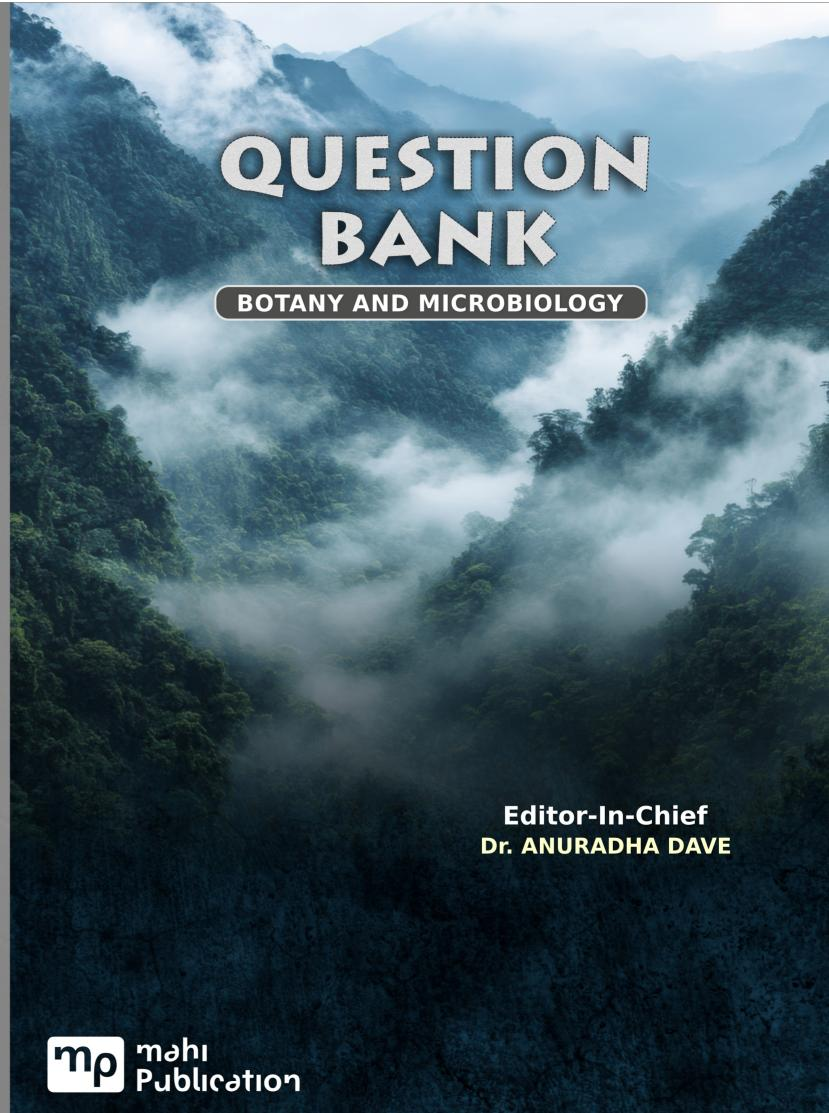
0

0

9

### MAY: 2024

ISBN: 978-81-974907-5-0 MAHI PUBLICATION AHMEDABAD PRICE: 300.00



## Khandelkar Mrs. Madhuri

Under Wordsgenix Publication and, under the ISBN 978-93-5605-443-1, for getting published in the Book, "नारी सशक्तिकरण के नए आयाम"

Rubleena Behera

compiled by Dr. Rani Kumari.

Date: 18-7-2024



### 5~ Review of Lac Production in Madhya Pradesh

Dr. Nisha Dehariya Rani Durgawati University, Jabalpur

43/136

### Abstract

Lac production is a traditional and economically significant activity in India, particularly in the state of Madhya Pradesh (MP). This paper provides an overview of lac production in MP, examining its economic importance, ecological impact, traditional practices, challenges, and future prospects. The study highlights the role of lac in supporting rural livelihoods, particularly among tribal communities, and explores the potential for growth in the sector through government intervention and technological advancements.

### 1. Introduction

Lac is a natural resin secreted by the lac insect (Kerria lacca), which is primarily cultivated on specific host trees such as Palas (Butea monosperma), Kusum (Schleichera oleosa), and Ber (Ziziphus mauritiana). India is the world's largest producer of lac, with Madhya Pradesh being one of the leading states in lac production. This review aims to analyze the current status of lac production in MP, its economic significance, and the challenges faced by the industry.

### 2. Economic Importance of Lac Production in Madhya Pradesh

Lac production is a critical source of livelihood for many rural and tribal communities in MP. The state contributes significantly to India's total lac production, with key production areas located in Chhindwara, Balaghat, and Mandla districts. The lac industry provides income to thousands of farmers and laborers, many of whom rely on this activity as their primary source of revenue. Lac is used in various industries, including the production of shellac, varnishes, dyes, and in the pharmaceutical and cosmetic sectors.





### Impact of Assessment & Accreditation

### by NAAC ON HIGHER EDUCATION INSTITUTIONS









Dr. Nidhi Thakur | Dr. Swati Khobragade | Ku. Prity Uikey

### Vishay suchi

Sr.No	Name of participants	Topic of Research paper / Abstract
1.	डॉ. लीला भलायी	शुभकामना सन्देश
2.	डो. संतोष जाटव	सन्देश
3.	डो. गिरीश कुमार मिश्रा	शुभकामना सन्देश
	डो. निपि ठाकुर	प्राचार्य की कलम से
5.	डो. स्वाति खोब्रागडे	आई.क्यू.ए.सी. समन्ययक की से
6.	सुश्री प्रीति उइके	संयोजक की कलम से
7.	डो. थेता मोर	सह संयोजक की कलम से
8.	Mr. Jeevan Mashram	Message
9.	डो. निधि ठाकुर	उच्च शिक्षण संस्थान में उन्नयन हेतु अकादमिक गुणवता गतिविधियों की भूमिका
10	<b>डॉ</b> ० सरोज घोडेश्वर	राष्ट्रीय मूल्यांकन प्रत्यायन परिषद में क्राईटएरिया पाँचवाँ की कार्य योजना
11	Dr. Mithileshwari Ghormare	IMPACT OF ASSESSMENT AND ACCREDITATION BY NAAC ON HIGHER EDUCATION INSTITUTIONS
12	Dr. Nitendra Kumar Gautam Dr. Rameshwar Tiwari	Presentation of Best Practices for NAAC
13	Dr. Pradeep Kumar Patel	Focus of NAAC on Skill Development for Employability
14	डॉ रीना मेश्राम	उच्च शिक्षा में गुणवत्ता मूल्यांकन के मुद्दे और चुनौतियां
15	डॉ. सागर भनोत्रा	"उच्य रिक्षा में गुणवत्ता नेक प्रत्यायन"
16	डॉ. सीमा श्रीवास्तव	उच्च शिक्षण संस्थानों में गुणवत्ता पूर्ण शिक्षा प्रदान करने में आई.क्यू.ए.सी.
17	Dr. Shobha Sharma	Student satisfaction as a Direct Indicator of the effectiveness of Teaching Learning and Assessment in a College
18	Dr. Swati Khobragdade Dr. Surendra nath tripathi	IMPORTANCE OF NAAC ACCREDITATION FOR EMPLOYABILITY AND SKILL DEVELOPMENT
19	Dr. Usha Singh	उच्च शिक्षा संस्थान में NAAC का मूल्यांकन
20	Smt Ranjna Kushram	The Role of Internal Quality Assurance Cell (IQAC) in Achieving NAAC Accreditation: A Comprehensive Overview
21	Ms.Prity Uikey	IQAC as an Effective Mechanism for Continuous Improvement in Education Quality and Academic Excellence
22	MRS. MADHURI KHANDELKAR	STUDENT SUCCESS AND NAAC ACCREDITATION: ROLE OF SUPPORT SERVICES AND PROGRESSION
23	Dr Satyasheel Gedam     Dr Swati Khobragade	ROLE OF IQAC IN QUALITY IMPROMENT OF THE INSTITUTION
24		A Review of Transformative Reforms for Strengthening Assessment and Accreditation of Higher Education Institutions in India
25	Mr. Nirmal Keerti Gedam	The National Assessment and Accreditation Council (NAAC) for raising educational institutions' standards of excellence



### Impact of Assessment & Accreditation

### by NAAC ON HIGHER EDUCATION INSTITUTIONS









Dr. Nidhi Thakur | Dr. Swati Khobragade | Ku. Prity Uikey

	Turkar	Quality Assessment Issues and Challenges in Higher Education in
29	Mr. Vijay Kumar Turkar	India
30	sìo संगीता मेश्राम	नैक मूल्यांकन एवं प्रत्यायन की प्रक्रिया में ग्रामीण क्षेत्रीय महाविद्यालयाँ के समक्ष चुनौतियों
		"शिक्षा में गुणयता और उत्कृष्टता में सुधार के लिए बुनियादी ढांचे
31	स्याति सिंह	और शिक्षण संसाधनों का योगदान"
32	Ankur Omer	National Assessment and Accreditation Council (NAAC) Accreditation: Importance, Affect and Challenges
	Dr. Arun Kumar Borker	Assessment and Structure for criteria -1
33	Dr. Anubhuti Sandiman,	
340	or Deepratna Masulkar	The assessment and accreditation process by the National Assessment and Accreditation Council (NAAC) can have several impacts on higher education institutions
25	Dr Hrishikesh Patel	Assessment and accreditation by NAAC can have
33		significant impacts on the scope and avenues for sports and
- 1		physical education within higher education institutions
36 I	Dr Rameshwar Tiwari	IMPORTANCE OF CRITERION 3 IN NAAC ACCREDIATION OF HIGHER EDUCATIONAL INSTITUTES
27/	Dr. Arun Kumar Borker ,	Role of NAAC For Improving Quality Of Higher Education In India
	Ars. Babli Shende	
38	ही. बलराम सिंगोतिया	नैक मूल्यांकन प्रकिया में काइटेरिया 5 के अंतर्गत छात्र सहायता और प्रगति ट्रेकिंग की भूमिका
39	Dr. Geeta Choubey	Start up and Innovation for Academic Excellence
	Dr. Manika Choubey (Dept of Chemistry)     Dr. Swati Jain (Dept of	Role of Research Innovation in Quality and Excellence in Higher Education
_	YOGITA PATLE	OBJECTIVES OF RASHTRIYA UCHCHATRA SHIKSHA ABHIYAN (RUSA IN HIGHER EDUCATION
42	Sarita Khobragade	ROLE OF THE BEST PRACTICES IN HIGHER EDUCATION SYSTEM
43	प्रदीप कुमार गजभिये	उच्च शिक्षा की गुणवत्ता में सुधार हेतु उपाय
44	Jeevan Mashram	Contribution of Infrastructure and Learning Resources in Improvin  Quality and Excellence in Education
45	Dr. Harpreet Randhawa	The Role Of Academic Audits In Quality Assurance
	Neelam Keerti Gedam	Analyzing the NAAC Accreditation Process to Improve Qual
	डॉ. अंजली पण्डया	उच्च शिक्षण संस्थानों में नैक द्वारा गुणवता का मूल्यांकनः मुद्दे चूनौतियां और महत्व

## Publishing-in-support-of

# MAHI PUBLICATION

Website: www.mahipublication.com

Web: www.mahipublication.com

Year : 2024

Regional Office: MAHI PUBLICATION

153, Bariya Street, Nr. Shree Swaminarayan Mandir, Ambli, Dholera, Gujarat, Ahmedabad-382463

All rights reserved. No part of this book may be reproduced, stored in a retrieval system, or transmitted, in any form by any means, electronic, mechanical, magnetic, optical, chemical, manual, photocopying, recording or otherwise, without the prior written consent of its writer. © Copyright Author

HARITIMA - A DEPARTMENTAL MAGAZINE



Editor-In-Chief Dr. Anuradha Dave

ISBN:978-81-974907-0-5 MAHI PUBLICATION, AHMEDABAD MAY 2024 PRICE: 300.00 The opinions/ contents expressed in this book are solely of the author and do not represent the opinions/ standings/ thoughts of Educreation. The book is released by using the services of self-publishing house.

mehl Publication



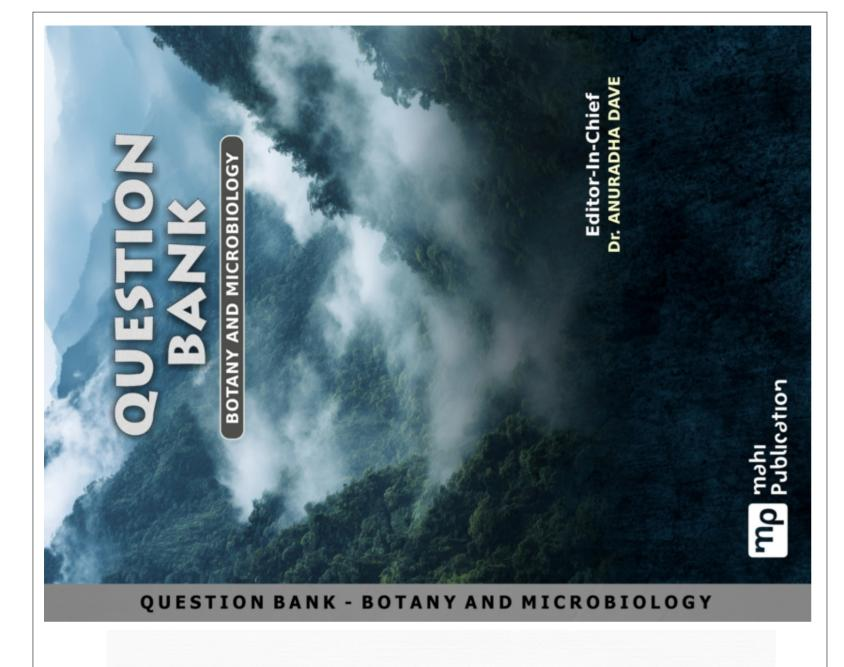


### **INDEX**

S.N.	Name	Articles	Page No.					
1	Dr. Anuradha Dave	Enticing Health Chia seeds	1-2					
2	Dr. Anuradha Dave	Med Medicinal Properties of Ginger: A Review	3-5					
3	Dr. Rajni Nigam	Safely Removing Pesticides from Vegetables in Home	6-7					
4	Roxb.							
5	Dr. Vijaya Kaushal Shrivastava	Nutritional and Digestive Benefits of Carica Papaya						
6	Dr. Geeta Choubey	Ethnomedicinal properties of Madhucaindica	13-15					
7	Mrs. Deepa Bansal	Trichoderma a beneficial fungus	16-17					
8	Dr. Pranita Bhatele	Peristrophe bicalyculata as traditional anti-cancer remedies	18-19					
9	Dr. Richa Gumasta	A Review On Medicinal Plants Having Antifungal Properties	20-24					
10	Dr. Tabssum Ansari	Plants: Earth's Healing Gifts, Nature's Pharmacy	25-27					
11	Dr. PayalShrivastava	Gudmar: Its Medicinal Significance	28-31					
12	Dr. Shweta Golhani	Adding Spice To Our Life	32-33					
13	Mr. Vinod K. Lodhi	Valuable Uses Of Pithecellobium Dulce (Roxb.) Benth	34-36					
14	Dr. Manisha Rathi	Economic Importance Of Fungi	37-42					
15	Mr. Sudhir Chandel	COVID-19 Impact On Public Health, Environment, Human Psychology, Global Socioeconomic, And Education	43-44					
16	Mr. Ram Naresh Saket	Coronavirus Disease (COVID-19)	45-47					
17	Mrs. Shivani Dubey	Garbage to Guts: The Slow-Churn of Plastic Waste	48-50					
18	Anju Nanda	पेडों की मन की बात	51					
19	Somya Shukla	Medicinal Plants	52-54					
20	Gayatri Lodhi	Food Spoilage and Food Safety	55					
21	Harshita Bohat	Plant Disease - Late blight potato	56					
22	Hema Sandaya	Fermented food	57-58					
23	Kirti Koshta	FUNGI AND BIOTECHNOLOGY	59-62					
24	Mohita Maravi	A Review on Fungi	63-65					
25	Pooja Mishra	Chaemolithotrophy: Sulphur, Iron, Hydrogen, Carbon monoxide, Nitrogen oxidations	66-68					
26	PratibhaVishwakarma	LACTOBACILLUS (BACTERIA)	69-71					
27	ShikshaPatel	Bio-fertilizer	72					
28	Shivani Rathore	Japanese encephalitis: A review of the Indian perspective	73-74					
29	Srashti Shrivastava	IMMUNOGLOBULIN: ROLE IN HUMAN HEALTH	75					

HARITIMA

ISBN: 978-81-974907-0-5



# MAHI PUBLICATION

Publishing-in-support-of

Website: www.mahipublication.com

Web: www.mahipublication.com Year: 2024

Regional Office: MAHI PUBLICATION 153, Bariya Street, Nr. Shree Swaminarayan Mandir, Ambli, Dholera, Gujarat, Ahmedabad-382463

### © Copyright Author

All rights reserved. No part of this book may be reproduced, stored in a retrieval system, or transmitted, in any form by any means, electronic, mechanical, magnetic, optical, chemical, manual, photocopying, recording or otherwise, without the prior written consent of its writer.



PRICE: 300.00

The opinions/contents expressed in this book are solely of the author and do not represent the opinions/standings/thoughts of Educreation. The book is released by using the services of self-publishing house.

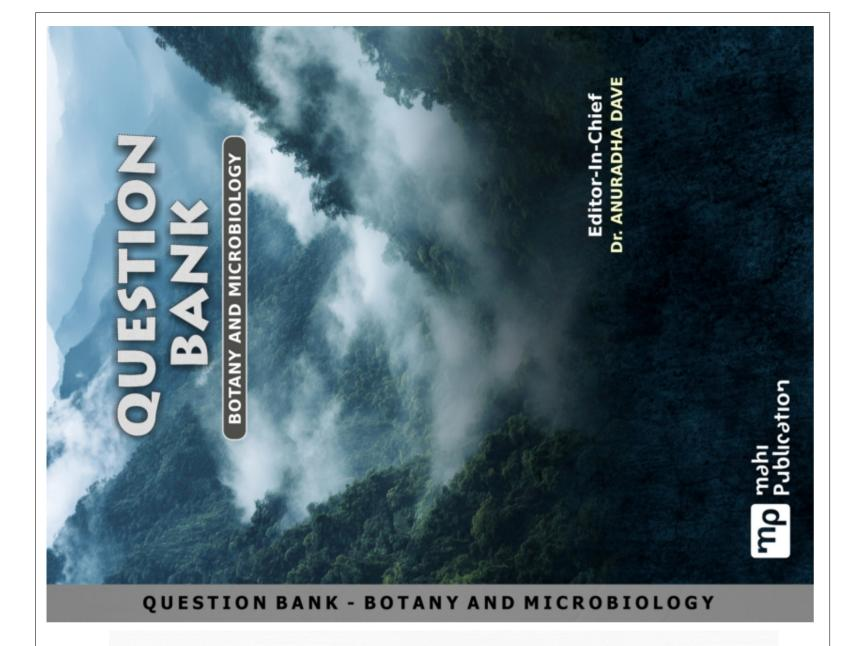


### **INDEX**

	LIST OF AUTHORS						
Class/ Year/ Semester	S. No.	Subject name/ Type	Paper	Author			
	1	Major Botany	P-I	Dr. Pranita Bhatele			
B. Sc. I	2	Major Botany		Dr. Pranita Bhatele			
Year	3	Minor Botany	P-II	Dr. Pranita Bhatele			
	4	Elective Botany		Dr. Pranita Bhatele			
	5	Vocational Botany	-	Dr. Shweta Golhani			
	6	Major Botany	P-I	Dr. Geeta Choubey			
B. Sc. II	7	Major Botany		Dr. Geeta Choubey			
Year	8	Minor Botany	P-II	Dr. Geeta Choubey			
	9	Elective Botany		Dr. Geeta Choubey			
	10	Vocational Botany	-	Dr. Richa Gumasta			
	11	Major Botany	P-I	Mr. Vinod Kumar Lodhi			
	12	Major Botany	P-II	Mr Vinod Kumar Lodhi			
B. Sc. III Year	13	Minor Botany		Dr. Tabassum Ansari			
Tear	14	Elective Botany	-	Dr. Tabassum Ansari			
	15	Vocational Botany	-	Dr. Richa Gumasta			
	16		P-I	Dr. Vijaya Shrivastava Kaushal			
M. Sc. I	17	Botany	P-II	Mrs. Deepa Bansal			
Semester	18	(Course No I,II,III, IV)	P-III	Dr. Tabassum Ansari			
	19		P-IV	Dr. Geeta Choubey			
	20		P-I	Mrs. Deepa Bansal			
M. Sc. II	21	Botany	P-II	Mr Vinod Kumar Lodhi			
Semester	22	(Course No V,VI,VII, VIII)	P-III	Dr. Vijaya Shrivastava Kaushal			
	23		P-IV	Dr. Pranita Bhatele			
	24		P-I	Dr. Rajni Nigam			
M. Sc. III	25	Botany	P-II	Dr. Pranita Bhatele			
Semester	26	(Course No IX,X,XI,XII)	P-III	Dr. Rachna Pandey			
	27		P-IV	Dr. Richa Gumasta			
	28		P-I	Dr. Rajni Nigam			
M. Sc. IV	29	Botany (Course No	P-II	Dr. Richa Gumasta			
Semester	30	XIII, XIV, XV-A, XVI-B)	P-III	Dr. Tabassum Ansari			
	31	AVI-D)	P-IV	Dr. Rachna Pandey			

**QUESTION BANK** 

ISBN: 978-81-974907-5-0



## Web: www.mahipublication.com

MAHI PUBLICATION

Publishing-in-support-of

Website: www.mahipublication.com

Regional Office: MAHI PUBLICATION 153, Bariya Street, Nr. Shree Swaminarayan Mandir, Ambli, Dholera, Gujarat, Ahmedabad-382463 Year : 2024

### © Copyright Author

retrieval system, or transmitted, in any form by any means, electronic, mechanical, magnetic, optical, chemical, manual, photocopying, recording or otherwise, without the prior written consent of its writer. All rights reserved. No part of this book may be reproduced, stored in a



The opinions/ contents expressed in this book are solely of the author and do not represent the opinions/ standings/ thoughts of Educreation. The book is released by using the services of self-publishing house.

### QUESTION BANK

MICROBIOLOGY

INDEX OF BOTANY QUESTION BANK					
Class/ Year/ Semester	S. No.	Subject name/ Type	Paper	Title of Paper	Page No.
D.C. 1	1	Major Microbiology	P-I	General Microbiology and cell Structure	1-4
B. Sc. I Year	2	Major Microbiology			
7 (11)	3	Minor Microbiology	P-II	Microbial Technique	5-10
	4	Elective Microbiology			
n.c. 11	5	Major Microbiology	P-I	Microbial Physiology and Metabolism	11-14
B. Sc. II Year	6	Major Microbiology			
Tear	7	Minor Microbiology	P-II	Microbial Diversity and Growth	15-18
	8	Elective Microbiology			
	9	Major Microbiology (Group-B)	P-I	Industrial Microbiology	19-22
B. Sc. III Year	10	Major Microbiology (Group-B)	P-II	Microbes as Pathogens	23-26
	11	Minor Microbiology		Environmental Microbialom	27-30
	12	Elective Microbiology	-	Environmental Microbiology	27-30
	13	Microbiology (Course No I,II,III, IV)	P-I	Bacteriology	31-34
M. Sc. I	14		P-II	Mycology	35-37
Semester	15		P-III	Virology	38-41
	16		P-IV	Microbial Biochemistry	42-45
	17	Microbiology (Course No V,VI,VII, VIII)	P-I	Molecular biology and Recombinant DNA Technology	46-49
M. Sc. II Semester	18		P-II	Biostatistics and Computer Application	50-53
	19		P-III	Microbial Genetics	54-57
	20		P-IV	Microbial Metabolism	58-61
	21	Microbiology	P-I	Environmental Microbiology	62-65
M. Sc. III	22	(Course No IX,X,XI,XII)	P-II	Industrial and Food Microbiology	66-69
Semester	23		P-III	Medical Microbiology	70-73
	24		P-IV	Agricultural Microbiology	74-77
M. Sc. IV Semester	25	Microbiology Dissertation		6 Months Dissertation Work	78

**QUESTION BANK** 

ISBN: 978-81-974907-5-0



### Mrs. SHRADDHA KHAPRE

M.Sc, M.Phil (Zoology), PhD® (Zoology) F.R.E.S (London), F.I.O.A.S.D (Assam) F.S.L.Sc. (Satna), F.R.J.C.E.S (Agra) F.I.J.I.R.G. (Gwalior) Faculty, Department of Zoology Govt. M.H. College of Home Science & Science for Women, Jabalpur (M.P.) INDIA

Mrs. Shraddha Khapre is faculty of the Department of Zoology, Govt. M.H. College of Home Science, Jabalpur (M.P.). Mrs. Shraddha has significantly contributed in the field of Zoological Science. She has worked on Systematic studies of Lepidoptera. She has received many prestigious awards, 06 fellowships and has published about 17 Research abstract and 08 Research articles in reputed National and International (Web of Science) Journals. She also honoured by the Young Scientist Award, Best Young Researcher Award, Vigyan Ratna Puraskar and Bharat Shiksha Gaurav Puraskar. She has attended about 30 conferences and delivered several invited talks.

### Dr. ARJUN SHUKLA

Gold Medalist and World Records Holder M.Sc (Entomology) Ph.D (Zoology) F.R.E.S (London), F.S.A.J.M.S (USA), F.I.S.D.S. (Japan) F.S.A.S.S (Aasam), F.I.A.E.R (Delhi), F.S.S.A.R.S.C (Mumbai) Faculty, Department of Zoology Govt. M.H. College of Home Science & Science for Women, Jabalpur (M.P.) INDIA



**Dr. Arjun Shukla** is Faculty of the Department of Zoology, Govt. M.H. College of Home Science, Jabalpur (M.P.). Dr. Arjun has significantly contributed in the field of Zoological Science. He has worked on the Fauna of Jabalpur on Narmada River. He has done his research on Biomonitoring study of River Narmada in Jabalpur region with special reference to Benthic Macroinvertebrates. Dr. Arjun has received 10 World Records. viz. He has published 91 International Research/Review Papers, 111 Research abstracts and wrote about his study in 28 National science magazines, 12 Book Chapter and 07 spiritual and scientific books. After a brilliant academic career he got 92 awards and 23 Awarded Fellowships in Science discipline, he was honored by Narmada Ratna, Vigyan Ratna, Paryavaran Ratna, Paryavaran Shri, Fame Icon Award, Asia's Top 50 Researcher Award, Bharat Bhushan Award, Environmentalist of the Year, International Young Entomologist Award, International Life time Best Researcher Award and The Golden Star Icon Award. He has attended about 180 conferences/workshops and delivered several invited talks.

All rights reserved. No part of this book may be reproduced, stored in a retrieval system, or transmitted, in any form by any means, electronic, mechanical, magnetic, optical, chemical, manual, photocopying, recording or otherwise, without the prior written consent of its writer.



153, Bariya Street, Nr.Shree Swaminarayan Mandir Ambli, Dholera, Gujarat, Ahmedabad-382463

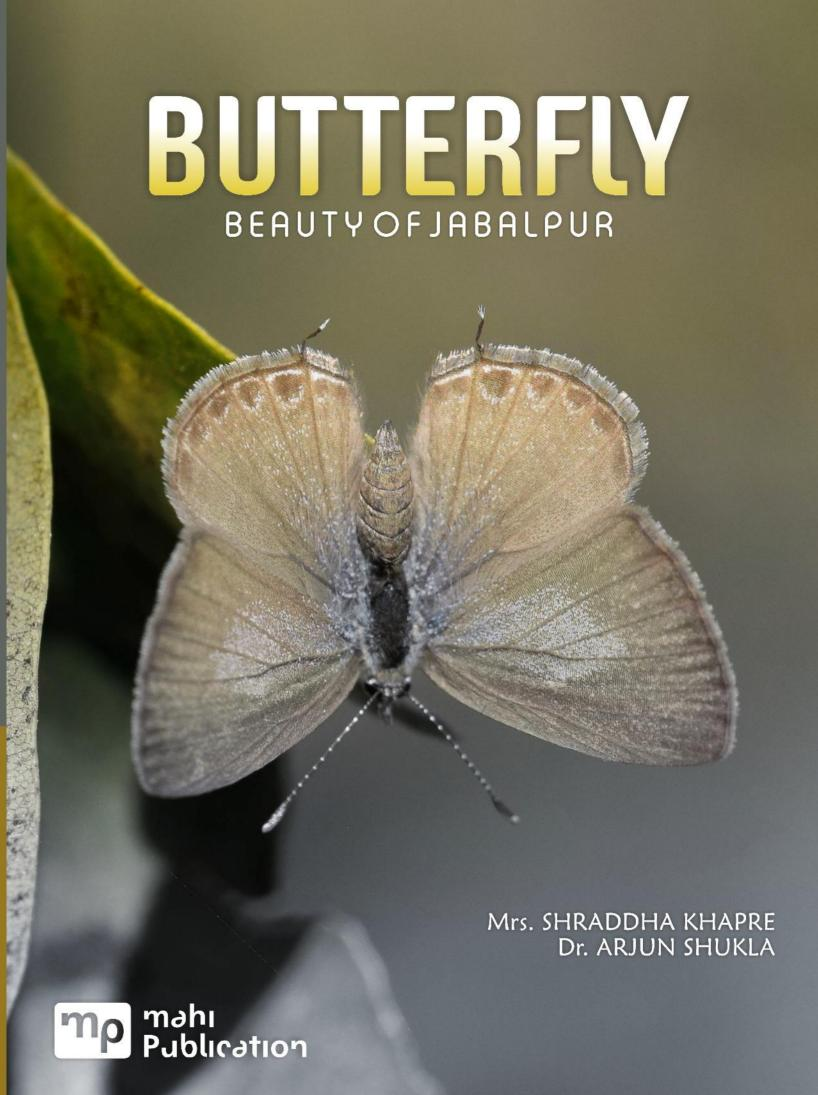


### FEBRUARY: 2023

ISBN: 978-93-95581-65-3 MAHI PUBLICATION **AHMEDABAD** PRICE: 300.00

### BUTTERFLY Œ EAUTY OF JABALPUF

Dr. ARJUN SHUKLA SHRADDHA KHAPRE





### Dr. ARJUN SHUKLA

Gold Medalist and World Records Holder
M.Sc (Entomology) Ph.D (Zoology)
F.R.E.S (London), F.S.A.J.M.S (USA), F.I.S.D.S. (Japan)
F.S.A.S.S (Aasam), F.I.A.E.R (Delhi), F.S.S.A.R.S.C (Mumbai)
Faculty, Department of Zoology
Govt. M.H. College of Home Science & Science
for Women, Jabalpur (M.P.) INDIA

**Dr. Arjun Shukla** is Faculty of the Department of Zoology, Govt. M.H. College of Home Science, Jabalpur (M.P.). Dr. Arjun has significantly contributed in the field of Zoological Science. He has worked on the Fauna of Jabalpur on Narmada River. He has done his research on Biomonitoring study of River Narmada in Jabalpur region with special reference to Benthic Macroinvertebrates. Dr. Arjun has received 10 World Records. viz. He has published 91 International Research/Review Papers, 111 Research abstracts and wrote about his study in 28 National science magazines, 12 Book Chapter and 07 spiritual and scientific books. After a brilliant academic career he got 92 awards and 23 Awarded Fellowships in Science discipline, he was honored by Narmada Ratna, Vigyan Ratna, Paryavaran Ratna, Paryavaran Shri, Fame Icon Award, Asia's Top 50 Researcher Award, Bharat Bhushan Award, Environmentalist of the Year, International Young Entomologist Award, International Life time Best Researcher Award and The Golden Star Icon Award. He has attended about 180 conferences/workshops and delivered several invited talks.

### Mrs. SHRADDHA KHAPRE

M.Sc, M.Phil (Zoology), PhD® (Zoology)
F.R.E.S (London), F.I.O.A.S.D (Assam)
F.S.L.Sc. (Satna), F.R.J.C.E.S (Agra)
F.I.J.I.R.G. (Gwalior)
Faculty, Department of Zoology
Govt. M.H. College of Home Science & Science
for Women, Jabalpur (M.P.) INDIA



Mrs. Shraddha Khapre is faculty of the Department of Zoology, Govt. M.H. College of Home Science, Jabalpur (M.P.). Mrs. Shraddha has significantly contributed in the field of Zoological Science. She has worked on Systematic studies of Lepidoptera. She has received many prestigious awards, 06 fellowships and has published about 17 Research abstract and 08 research articles in reputed National and International (Web of Science) Journals. She also honoured by the Young Scientist Award, Best Young Researcher Award, Vigyan Ratna Puraskar and Bharat Shiksha Gaurav Puraskar. She has attended about 30 conferences and delivered several invited talks.

### © Copyright Author

All rights reserved. No part of this book may be reproduced, stored in a retrieval system, or transmitted, in any form by any means, electronic, mechanical, magnetic, optical, chemical, manual, photocopying, recording or otherwise, without the prior written consent of its writer.



MAHI PUBLICATION

153, Bariya Street, Nr.Shree Swaminarayan Mandir Ambli, Dholera, Gujarat, Ahmedabad-382463



### FEBRUARY: 2023

ISBN: 978-93-95581-64-6 MAHI PUBLICATION AHMEDABAD PRICE: 300.00

### ODONATA D S 0 m NTOMETRIC TUDY

Dr. ARJUN SHUKLA Mrs. SHRADDHA KHAPRE

### ODONATA

A SCIENTOMETRIC STUDY



Dr. ARJUN SHUKLA Mrs. SHRADDHA KHAPRE





### Dr. ARJUN SHUKLA

Gold Medalist and World Records Holder
M.Sc (Entomology) Ph.D (Zoology)
F.R.E.S (London), F.S.A.J.M.S (USA), F.I.S.D.S. (Japan)
F.S.A.S.S (Aasam), F.I.A.E.R (Delhi), F.S.S.A.R.S.C (Mumbai)
Faculty, Department of Zoology
Govt. M.H. College of Home Science & Science
for Women, Jabalpur (M.P.) INDIA

**Dr. Arjun Shukla** is Faculty of the Department of Zoology, Govt. M.H. College of Home Science, Jabalpur (M.P.). Dr. Arjun has significantly contributed in the field of Zoological Science. He has worked on the Fauna of Jabalpur on Narmada River. He has done his research on Biomonitoring study of River Narmada in Jabalpur region with special reference to Benthic Macroinvertebrates. Dr. Arjun has received 10 World Records. viz. He has published 91 International Research/Review Papers, 111 Research abstracts and wrote about his study in 28 National science magazines, 12 Book Chapter and 07 spiritual and scientific books. After a brilliant academic career he got 92 awards and 23 Awarded Fellowships in Science discipline, he was honored by Narmada Ratna, Vigyan Ratna, Paryavaran Ratna, Paryavaran Shri, Fame Icon Award, Asia's Top 50 Researcher Award, Bharat Bhushan Award, Environmentalist of the Year, International Young Entomologist Award, International Life time Best Researcher Award and The Golden Star Icon Award. He has attended about 180 conferences and delivered several invited talks.

### Ms. SHIVANJALI TIWARI

Microbiologist, LM-ABRF (Uttar Pradesh), LM-ISZS (China) Department of Microbiology Govt. M.H. College of Home Science & Science for Women, Jabalpur (M.P.) INDIA



**Ms. Shivanjali Tiwari** is Student of the Department of Microbiology, Govt. M.H. College of Home Science, Jabalpur (M.P.). Ms. Shivanjali has significantly contributed in the field of Zoological Science. She has worked on Class - Insecta under the supervision of Dr. Arjun Shukla. She has published 03 Research abstract and 01 research articles in reputed International Journals. She has participated about 05 conferences/Workshop. Ms. Shivanjali is the active Life Member of Asian Biological Research Foundation, Prayagraj U.P and accredited member of International Society of Zoological Sciences China.

### © Copyright Author

All rights reserved. No part of this book may be reproduced, stored in a retrieval system, or transmitted, in any form by any means, electronic, mechanical, magnetic, optical, chemical, manual, photocopying, recording or otherwise, without the prior written consent of its writer.



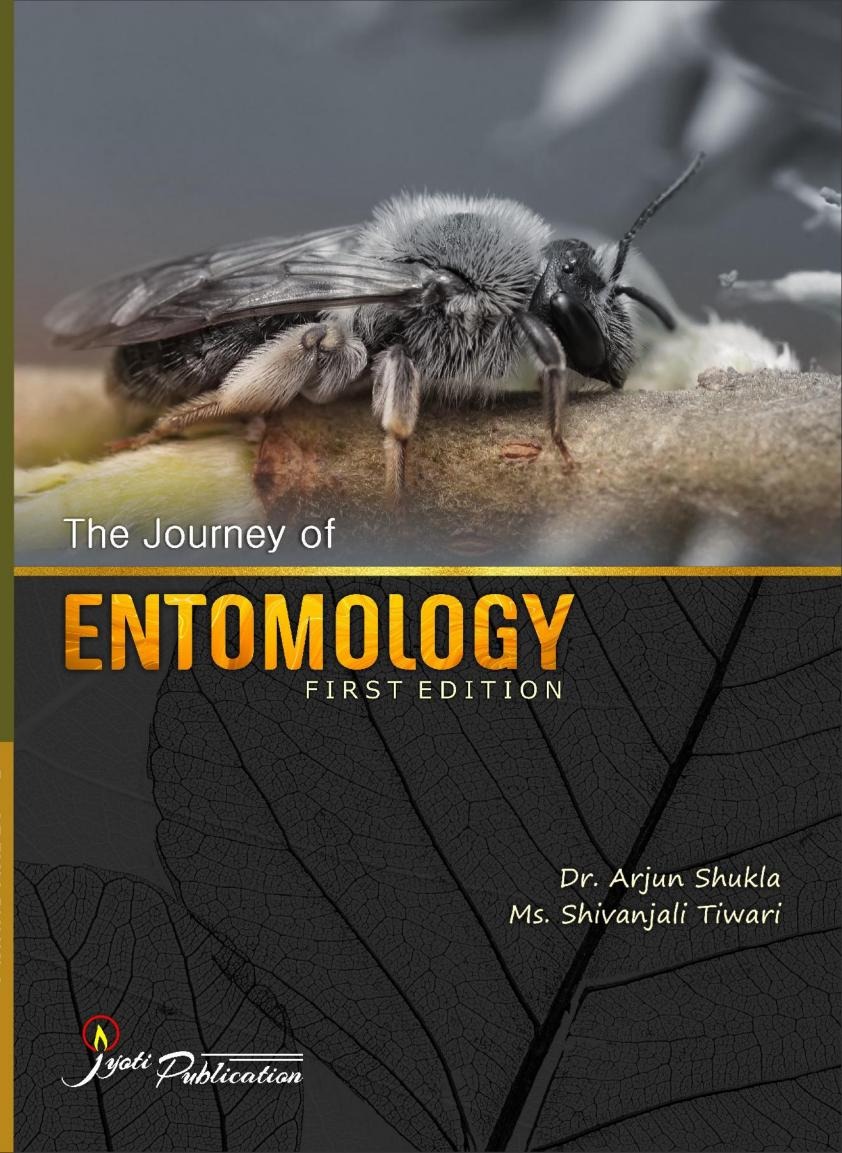
Commercial Block-3, (Zone - 6) DLF City Phase - V Gurgaon - 122 002, Haryana



**DECEMBER: 2022** 

ISBN: 978-16-89054-16-3 JYOTI PUBLICATION HARYANA PRICE: 300.00 THE JOURNEY OF ENTOMOLOGY

Dr. ARJUN SHUKLA Ms. SHIVANJALI TIWARI



### Books For B.Sc.- II Year According to the New Syllabus

- Navbodh Unified Physics (Major/Minor)
- Navbodh Unified Chemistry (Major/Minor)
- Navbodh Unified Zoology (Major/Minor)
- Navbodh Unified Botany (Major/Minor)
- Navbodh Unified Practical Physics (Major/Minor)
- Navbodh Unified Practical Chemistry (Major/Minor)
- Navbodh Unified Practical Zoology (Major/Minor)
- Navbodh Unified Practical Botany (Major/Minor)



Unique Collection of Important Questions

Navbodh

### Paris Swi

Available For B.Sc. 1st Year, 2nd Year and 3rd Year in all Subjects Separately

### **NAVBODH PRAKASHA**

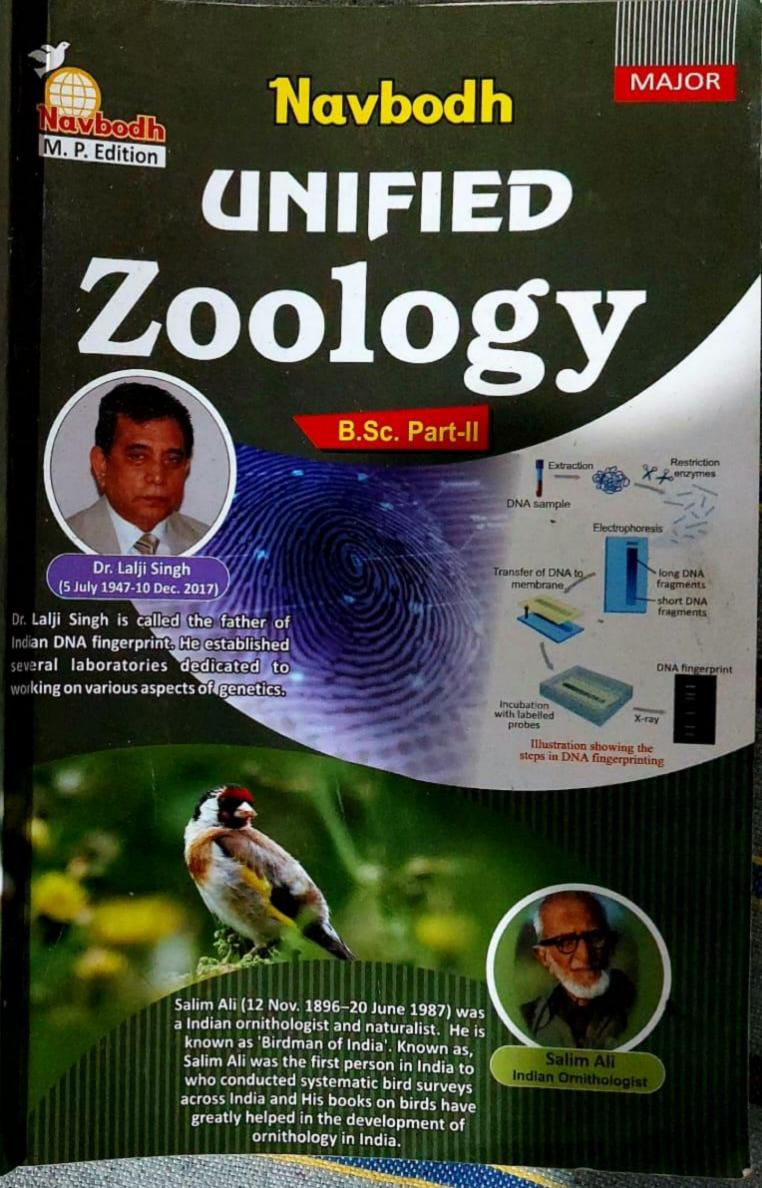
7, Samta Colony, Raipur (C.G.) Phone : 0771 - 2533603, 420090 e-mail : prakashan@navbodh.com

h.com/navbodh

www.anoboc

# Navbod FIED

B.Sc. Part-II MAJOR



### Research: Impediments and Solutions



**Editors** 

Anju Srivastava Santwana G Mishra Rajni Pandey









# Role of HOME SCIENCE in EMERGING INDIA



VIJAY LAKSHMI
NIDHI SINHA
PRIYA KUMARI
SNEHA SHARMA

## I CAAAS An Edited Book

Volume-1

Chief Editor: Dr. S.P. Singh



Compiled & Edited for

Astha Foundation, Meerut (U.P.) INDIA

www.asthafoundation.in



Published By:

**Astha Foundation, Meerut** 

Suman Villa, 85, Phool Bagh Colony, Main Road, Meerut-250002 Mob.: 08273775051, 09450068438

## ICAAAS An Edited Book Volume-1

### **Chief Editor**

Dr. S.P. Singh

Department of Genetics & Plant Breeding CSAUAT-Agriculture Research Station, Kalai, Aligarh (U.P.) India


¥ Edition, DECEMBER, 2022

¥ ISBN: 978-81-958010-0-8

Published by:

**ASTHA FOUNDATION** 

MEERUT ≡



#### **Astha Foundation**

Suman Villa, 85, Phool Bagh Colony, Meerut-250002 (U.P.) India

Mob.: 9450068438, 8273775051 Email: dr.sp.singh24@gmail.com Website: www.asthafoundation.in

© Authors & Chief Editor

**\(\bigsim\)** Edition, 2022

¥ ISBN: 978-81-958010-0-8

**★** Laser Typesetting at :

**Yash Computers** 

Meerut

Y Printed at :

**New Rishabh Offset Printers** 

Delhi Road, Meerut

#### **Contents**

1.	ICAAAS: An initiative towards sustainable agriculture and allied sciences	1-8
	S.P. Singh	
2.	Fortification of micronutrients for sustainable development in field crops	9-23
	Sandeep Kumar and Khanday Mehraj	
3.	Non-timber forest products: A successful alternative to uplift the rural community	24-31
	H. Nayak, J. Kumar and S. Behera	
4.	Role of beekeeping in agro-forest ecosystem	32-42
	Nishant Ghode	
5.	Potential use of cover crops for soil, water and nutrient management	43-48
	Sneha M.A., Santosh Nagappa Ningoji and Chaishma D.S.	
6.	Integrated disease management in cut flowers	49-56
	Vijay Kumar, Mamta Bohra and Lakhanapuram Hemanth Kumar	
7.	Study on land degradation and green business opportunities in Rajasthan	57-62
	Thanuja P., G.L. Meena, Babita Kumari and Prakyath K.M.	
8.	Molecular markers: Introduction and applications	63-66
	Prachi Mahla, P.B. Singh, Rukoo Chawla and S.P. Singh	
9.	QTL mapping and its applications in crop plants	67-72
	Arun Kumar	
10.	Induction of defense isozymes in mango, due to hexanal and biocontrol agents	73-77
	B. Anusha, G. Thiribhuvanamala and K. Prabakar	
11.	Diversity in the genetic makeup of the population of Colletotrichum gloeosporioides and	78-82
	Lasiodiplodia theobromae of mango	
	B. Anusha, G. Thiribhuvanamala and K. Prabakar	
12.	A smart way to increase the growth and productivity of crops through nano-fertilizer	83-89
	Bal Veer Singh, Y.K. Singh, Shakti Singh, Rajiv and S.P. Singh	
13.	Production technology of broccoli and their disease management	90-95
	Roopali Patel	
14.	Knowledge: Policies and economics of profitable agriculture precision nutrient management	96-100
	with integrated use of manures and fertilizers	
	Shilpa Rananaware, J.H. Dongale and J.R. Katore	
15.	Production trends of major edible oilseed crops in India	101-105
	D. Kumara Swamy, G. Santosh Kumar, A. Uma Rajashekar, M. Sampath Kumar	
16.	Impact of pesticides on soil health and management practices	106-110
	Nisha Sharma and Meena Kumari	
17.	A comparison of genetically modified and genome edited plants	111-115
	Rukoo Chawla, P.B. Singh and Prachi Mahla	
18.	Cyberchondriasis : An emerging challenge in digital era	116-119
	Koneru Ramya and Vinutha U. Muktamath	
19.	Miracle of Ayurvedic Medicine - Nyctanthes arbortristis (Parijat)	120-122
	Rajni Nigam	
20.	Tulsi (Ocimum sanctum L.) - An Overview	123-125
	Rachna Pandey	
21.	The Aloe Vera Plant - An Overview	126-129
	Vijaya Shrivastava Kaushal	

Website: www.asthafoundation.in

#### ICAAAS-An Edited Book (Volume-1)

ISBN: 978-81-958010-0-8

Published by: Astha Foundation, Meerut (U.P.) India Edition-2022



#### Chapter - 21

#### THE ALOE VERA PLANT -AN OVERVIEW

#### Dr. VIJAYA SHRIVASTAVA KAUSHAL

Associate Professor, Department of Botany Govt. M.H. College of Home Science, Jabalpur (M.P.) Email: vskaushal22@gmail.com

For millennia, people have known and used the aloe vera plant for its benefits to their health, appearance, and skin. The Arabic word "Alloeh," which means "shining bitter substance," is the source of the name Aloe vera, while the Latin word "vera" signifies "true." Greek scientists believed that aloe vera was a universal cure-all 2000 years ago. Aloe was known to the Egyptians as "the plant of immortality." The aloe vera plant is used in dermatology nowadays for a variety of treatments. Aloe barbadensis miller is the name of the plant that produces aloe vera. It is a shrubby or arborescent, perennial, xerophytic, succulent, pea-green plant that is a member of the Liliaceae family. Africa, Asia, Europe, and America's dry climates are where it primarily grows. It exists in Rajasthan, Andhra Pradesh, and and Tamil Nadu.

Aloe vera has been used for medicinal purposes in several cultures for millennia: Greece, Egypt, India, Mexico, Japan and China. (1) Egyptian queens Nefertiti and Cleopatra used it as part of their regular beauty regimes. Alexander the Great, and Christopher Columbus used it to treat soldiers' wounds. The first reference to Aloe vera in English was a translation by John Goodyew in A.D. 1655 of Dioscorides' Medical treatise De Materia Medica. 2 By the early 1800s, Aloe vera was in use as a laxative in the United States, but in the mid-1930s, a turning point occurred when it was successfully used to treat chronic and severe radiation dermatitis. (2)

The use of natural products in the prevention and treatment of oral conditions have increased recently and could be of benefit to low socioeconomic level in urban and rural communities. Among the various currently available herbal agents the most popular and currently receiving a lot of scientific attention is Aloe vera. The name Aloe vera is derived from the Arabic word "Alloeh" meaning "shining bitter substance," while "vera" in Latin means "true". The plant Aloe vera has a history dating back to biblical times. It is a perennial succulent xerophyte, which develops water-storage tissue in the leaves to survive in dry areas of low or erratic rainfall. The plant has stiff grey-green lance-shaped leaves containing clear gel in a central mucilaginous pulp. Benefits associated with Aloe vera have been attributed to the polysaccharides contained in the gel of the leaves.

#### **ANOTOMY**

The plant has triangular, fleshy leaves with serrated edges, yellow tubular flowers and fruits that contain numerous seeds. Each leaf is composed of three layers: 1) An inner clear gel that contains 99% water and rest is made of glucomannans, amino acids, lipids, sterols and vitamins. 2) The middle layer of latex which is the bitter yellow sap and contains anthraquinones and glycosides. 3) The outer thick layer of 15–20 cells called as rind which has protective function and synthesizes carbohydrates and proteins. Inside the rind are vascular bundles responsible for transportation of substances such as water (xylem) and starch (phloem). (3) Active components with its properties: Aloe vera contains 75 potentially active constituents: vitamins, enzymes, minerals, sugars, lignin, saponins, salicylic acids and amino acids. (4-6)

- **1. Vitamins**: It contains vitamins A (beta-carotene), C and E, which are antioxidants. It also contains vitamin B12, folic acid, and choline. Antioxidant neutralizes free radicals.
- **2. Enzymes :** It contains 8 enzymes: aliiase, alkaline phosphatase, amylase, bradykinase, carboxypeptidase, catalase, cellulase, lipase, and peroxidase. Bradykinase helps to reduce excessive inflammation when applied to the skin topically, while others help in the breakdown of sugars and fats.

**Cited as :** Singh S.P. (2022). ICAAAS : An initiative towards sustainable agriculture and allied sciences. *ICAAAS—An Edited Book.* Volume-1 : 1-8. Astha Foundation, Meerut (U.P.) India.

Website: www.asthafoundation.in

#### ICAAAS-An Edited Book (Volume-1)

ISBN: 978-81-958010-0-8

Published by: Astha Foundation, Meerut (U.P.) India

Edition-2022



#### Chapter - 20

#### TULSI (OCIMUM SANCTUM L.) -AN OVERVIEW

#### Dr. RACHNA PANDEY

Associate Professor, Department of Botany Govt. M.H. College of Home Science, Jabalpur (M.P.) Email: rachnapandey093@gmai.com

Holly basil, also known as tulsi (Ocimum sanctum L.), is a native of the Indian subcontinent and is highly revered for its restorative applications in the Ayurvedic and Siddha medicinal frameworks. Numerous in vitro, animal, and human studies have shown that tulsi has a variety of restorative properties, such as adaptogenic, antimicrobial, calming, cardioprotective, and immunomodulatory effects. However, there have been no precise surveys of human studies on tulsi's clinical suitability and safety to date. All investigations detailed ideal clinical results without any examinations revealing any noteworthy antagonistic occasions. The explored examinations strengthen customary uses and propose tulsi is a viable treatment for way of life related constant maladies including diabetes, metabolic condition, and mental pressure. Further examinations are required to investigate instruments of activity, explain the dose and portion structure, and decide the populaces well on the way to profit by tulsi's helpful impacts. Ocimum tenuiflorum (synonym Ocimum sanctum), commonly known as holy basil or tulsi, is an aromatic perennial plant in the family Lamiaceae. It is native to the Indian subcontinent and widespread as a cultivated plant throughout the Southeast Asian tropics. Tulsi is cultivated for religious and traditional medicine purposes, and for its essential oil. It is widely used as a herbal tea, commonly used in Ayurveda, and has a place within the Vaishnava tradition of Hinduism, in which devotees perform worship involving holy basil plants or leaves. Ocimum sanctum described as sacred and medicinal plant in ancient literature, Tulsi is known as the "Queen of plants" which is derived from 'Sanskrit', which means "the incomparable one" or "matchless one".

#### DISTRIBUTION

This species is globally distributed in the Paleotropics. Within India, it is cultivated in pots or on pedestals at all Hindu homesteads and temples and frequently found run wild throughout upto 2000 m. in the Himalayas.

#### IN HINDUISM

The holy basil plant is revered in Hinduism as a manifestation of the goddess Lakshmi (Tulsi), the principal consort of the god Vishnu. The plant is especially sacred to Vaishnavites (devotees of Vishnu), and the Lord Krishna, an avatar of Vishnu, is said to wear a garland of holy basil leaves and flowers around his neck. The plant is grown in many Hindu homes, often in the courtyard in a dedicated four-sided structure, and the presence of a holy basil plant is believed to increase piety, foster meditation, purify, and protect. Devotees commonly worship in the morning and evening with mantras and offerings of flowers, incense, or water from the Ganges, and Tuesdays and Fridays are considered especially sacred. Even the ritual act of watering and caring for the plant, usually undertaken by the women of the house, is considered worshipful and meritorious.

Holy basil is cultivated at many temples, and the woody stems of plants that have died are used to make beads for sacred japa mala (rosaries). The beginning of the Hindu wedding season is marked by a festival known as Tulsi Vivah, in which homes and temples ceremonially wed holy basil to Vishnu.

Water infused with the leaves is often given to the dying to help elevate their souls, and funeral pyres are commonly fitted with holy basil twigs with the hopes that the deceased may obtain moksha and be liberated from the cycle of rebirth.

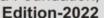
#### **MORPHOLOGY**

Website: www.asthafoundation.in

#### ICAAAS—An Edited Book (Volume-1)

ISBN: 978-81-958010-0-8

Published by: Astha Foundation, Meerut (U.P.) India





#### Chapter - 19

#### MIRACLE OF AYURVEDIC MEDICINE -NYCTANTHES ARBORTRISTIS (PARIJAT)

#### Dr. RAJNI NIGAM

Associate Professor, Department of Botany Govt. M.H. College of Home Science, Jabalpur (M.P.) Email: rajninigam3@gmail.com

The Oleaceae family includes the valuable medicinal plant Nyctanthes arbortristis (also known as N. arbortristis). Tropical and subtropical regions are where the plant typically flourishes. Common names for N. arbortristis include Night Jasmine, Harsinghar, and Parijat. After midnight, the blossoms begin to wilt, and by daybreak, the plant looks lifeless. 'Nykhta' (Night) and 'anthos' (Flower) are two Greek words that were combined to form the generic name 'Nyctanthes. It is typically a tiny shrub or tree with beautiful, incredibly fragrant flowers that bloom at night and fade before daybreak, creating a lovely contrast between the red and white of the ground below. The plant is referred to as the "Tree of Sadness" (arbor-tristis) since it completely loses its brightness during the day. It is also known as Harsinghar, Coral Jasmine, Parijat, queen of the night and night flowering jasmine. It is a Nyctanthes arbortristisive of India, distributed in sub-Himalayan region and also found in Indian garden as ornamental plant. The plant is tolerant to moderate shade and can grow on rocky ground in dry hill shades, dry deciduous forests or at sea-level up to 1500 m altitude with a wide range of rainfall patterns, from seasonal to non seasonal and is tolerant to moderate shade. It is often cultivated in gardens due to its most pleasant and peculiar fragrance.

In India, it grows in the outer Himalayas and is found in tracts of Jammu and Kashmir, Nepal to East of Assam, Bengal, Tripura extended through the Central region up to Godavari in the South. Flowering usually occurs from July to October. N. arbortristis prefers a secluded and semi-shady place to grow.

One of the well-known medicinal plants is N. arbortristis. It is a typical little tree or large, hardy shrub in the wild. In Indian medical systems, various portions of this plant are employed for a variety of pharmacological effects, including anti-leishmaniasis, anti-viral, anti-fungal, anti-pyretic, antihistaminic, anti-malarial, anti-oxidant, anti-inflammatory, and many more. Herbs have been always the main principle form of medicine since traditions in India and now a day it becomes most popular throughout the world. Important large shrub of tropical and subtropical regions of the world that has been traditionally used to provoke menstruation, for treatment of scabies and other skin infections as hair tonic, chalogogue and Herbal medicines are not only providing traditional and ethnic medicine but also promising for highly efficient novel bioactive molecules. Since ages, man has been dependent on N. arbortristis for curing various body diseases. From ancient civilization various parts of different plants were used to pain, control suffering and counteract disease. Most of the drugs used in primitive medicine were obtained from plants and are the earliest and principle N. arbortristis source of medicines.

N. arbortristis is a deciduous tree grows up to 10 m tall, with quadrangular branches and grey or greenish-white rough bark. The leaves are rough, hairy, decussately opposite, and simple. The flowers are arranged at the tips of branches. It grows well in loamy soils. The plant requires conditions varying from full sunlight to partial shade and needs to be watered regularly Flowering usually occurs from July to October. The whole plant is of medicinally useful.

Cited as: Singh S.P. (2022). ICAAAS: An initiative towards sustainable agriculture and allied sciences. ICAAAS-An Edited Book. Volume-1: 1-8. Astha Foundation, Meerut (U.P.) India.

#### ICCCEFS-2021

#### 2<sup>nd</sup> InternationalConferenceonClimateChangeandIts Effecton Environment,Food&Society

15-16 June 2021

#### **SOUVENIR / E-ABSTRACT BOOK**

ISBN-978-93-24457-31-6











#### ICCCEFS-202

Sponsored By
 University Grants Commission (UGC), New Delhi

Savitribai Phule Pune University, Pune

&

Department of B.Voc & Biological Sciences

Mula Education Society's

#### ARTS, COMMERCE AND SCIENCE COLLEGE, SONAI

Tal. Newasa, Dist. Ahmednagar, Maharashtra, India

NAAC Reaccredited with 'A' Grade DBT Star College Scheme ISO 9001: 2015 Certified

Published by Principal

ARTS, COMMERCE AND SCIENCE COLLEGE, SONAI

Maharashtra, India

#### Dr. R.R. Dandawate

Organizing Secretary

drajendra2006@gmail.com

**ICCCEFS-2021** 

#### Dr. A. R. Tuwar

Convener

tuwarar@gmail.com

ICCCEFS-2021

#### Dr. S.L. Laware

Chairman

sllfergusson@gmail.com

**ICCCEFS-2021** 



CLIMATE CHANGE AND ITS EFFECT ON ENVIRONMENT, FOOD & SOCIETY

| 15-16 June 2021 |

#### HEDYOTIS DIFFUSA: AN MULTIEFFECTIVE HERB

4

Dr. RAJNI NIGAM

Associate Professor, Department of Botany Govt. M.H. College of Home Science, Jabalpur (M.P.) Email: rajninigam3@gmail.com

erbs play an important role in our day to day life. In the ancient days the herbs were only the main source of medicine. Now also in this 21<sup>st</sup> century herbs are equally important to modern drugs as they have less side effects as compared to synthetic drugs. Hedyotis diffusa Willd (H. diffusa) is one of the early known Chinese traditional medicine possesing beneficial activities. It is one of the renowned medicinal plants used to treat human ailments as mentioned in Ayurveda, Charaka Samhita, and Sushrita Samhita. Till now, nearly about 171 compounds have been reportedfrom H. diffusa, in which it includes 32 iridoids, 26 flavonoids, 24 anthraquinones, 26 phenolics and their different derivatives. Nearly 50 volatile oils and 13 miscellaneous compounds are also obtained. The in vitro and in vivo studies show that phytochemicals and plant extracts to exhibit a range of pharmacological activities It has many ethnobotanical uses (the leaves are used in the form of vegetable; the root juice is in the treatment of the asthma, urinary disorders, leukorrhea, rheumatism, and encephalitis), and is also medicinally used in the traditional Ayurvedic system.

The current review is based upon the various pharmacological as well as their uses, different tests and their microscopic studies. *Hedyotis diffusa* Willd (H. diffusa, Family Rubiaceae), known as *Oldenlandia diffusa* (Willd) Roxb, is a well-known Chinese medicine used for the treatment of inflammation-linked diseases, such as hepatitis, appendicitis and urethritis, for thousands of years in China. Recently, *H. diffusa* has gained increasing attention for its properties of anti-proliferative activity in cancer cells and anti-tumor activity in tumor-bearing animals. It has been proved as the most commonly prescribed single Chinese herb used for colon cancer and breast cancer patients. according to the statistics from the medicine in India. It occurs abundantly as a weed throughout India. In India, the plant is used National Health Insurance Research Database of Taiwan. a significant drug of Ayurvedic system of as a medicine with multiple actions such as stomachic, antileprosy, diuretic, antiasthmatic, diaphoretic, anthelmintics, febrifuge, antiscabies and antiurethritis. The ethanolic extract of this planthas exhibited antiproliferative and immunomodulatory properties. The major chemical constituents C- methyl flavones characterized as 5, 7-dihydroxy 3, 4-dimethoxy-6, 8-dimethyl flavone, rotenoid analogs, boeravinone A-F have been reported from the roots of *B. diffusa*. It has been recorded in history that Medicinal herbs have been used as form of therapy for the relief of pain.

The exploration of the chemical constituents from plants, pharmacological and phytochemical screening would provide the basis for developing the new lead molecules in strategic favour of natural product drug discovery. (3) Oldenlandia corymbosa (L.) Lam. syn Hedyotis corymbosa (L.) Lam. (Rubiaceae) is a weedy annual herb, found especially during monsoon in fields throughout India, Sri Lanka, tropical East Asia to Java and the Phillipines. 1 It is commonly known as, Parppatakapullu in traditional medicine of Kerala. The plant is known to clear heat and toxins, activate blood circulation, promote diuresis and relieve stranguria (urinary obstruction).

It is also known to act against tumors of the digestive tract lymphosarcoma and carcinoma of the liver and larynx. Oxygen free radicals produced as a result of metabolic processes in our body, induce damage to biomembranes and genetic materials leading to many chronic degenerative diseases and aging. Oxidative stress, an unbalance between prooxidants and antioxidant mechanisms, directed the use of dietary or medicinal supplements particularly during disease attack. (5)

Scientific Name: Linn. Syn. B repens, B. repens<sup>(3)</sup>

**Sanskrit:** Boerha aviadiffusa, Boerha aviarepens Linn; Punarnava<sup>(6)</sup> Punarnava, Raktakanda, Shothaghni, Varshabhu<sup>(3)</sup>



CLIMATE CHANGE AND ITS EFFECT ON ENVIRONMENT, FOOD & SOCIETY

15-16 June 2021

Hindi: Lal Punarnava, Beshakapore, (6) Snathikari (3,6)

**English:** Spreading Hogweed, Shothagni, Red Hogweed, Raktapunarnava<sup>(6)</sup>

**Malayalam:** Thazhuthama. (6) **Bangali:** Punarnnava<sup>(3,6)</sup> Kanarese: Kommegida<sup>(6)</sup>

**Gujarati:** Vakhakhaparo,Dholia-saturdo<sup>(3,6)</sup> **Marathi:** Tambadivasu<sup>(3)</sup> Ghetuli<sup>(3,6)</sup> **Tamil:** Chattarani <sup>(6)</sup>Mukaratee-Kirei<sup>(3)</sup>

**Telugu:** Galijeru<sup>(6)</sup>Punernava,<sup>(3)</sup> **Oriya:** Lalapuiruni Nalipuruni<sup>(6)</sup>

Punjabi: ltcit<sup>(6)</sup> **Ial:** Khattan<sup>(6)</sup>

Kannada: Komma<sup>(3,6)</sup>

**Kashmiri:** Vanjula Punarnava<sup>(6)</sup> **Assamese:** Ranga Punarnabha<sup>(6,7,8)</sup>

#### **COMMON NAMES**

Erva Tostão, Erva Toustao, Pega-pinto, Atikamaamidi, Biskhapra, Djambo, Etiponia, Fowl's Lice, Ganda'dar, Ghetuli, Katkatud, Mahenshi, Mamauri, Ndandalida, OulouniNiabo, Paanbalibis, Patal-jarh, Pitasudu-pala, Punar-nava, Punnarnava, Purnoi, Samdelma, San, Sant, Santh, Santi, Satadi Thikedi, Satodi, Spreading, Tellaaku, Thazhuthama, Thikri, Touri-touri, Tshrana, Yoegbe, Beshakapore, Raktpunarnava. (6) Hog Weed, Pig Weed, Horse purslane, Tarvine (9)

#### GEOGRAPHICAL DISTRIBUTION AND HABITAT

It mainly consists 40 species that are distributed in tropical and subtropical regions and warm climate. It occurs in the Ceylon, Australia, Sudan and Malay Peninsula, extending to China, Africa, America and Islands of the Pacific. Among 40 species of Boerhaavia, (10) species are found in India, namely B. diffusa, B.erecta, B. rependa, B. chinensis, B. hirsute and B. rubicunda. Boerhaavia diffusa is seen in India is found in warmer parts of the country and throughout up to 2,000 m altitude in the Himalayanregion. It is a perennial, spreading hogweed, commonly occurring abundantly in waste places, ditches and marshy placesduring rains. The plant is also cultivated to some extent in WestBengalOldenlandia corymbosa is native to Africa and India, but now with pantropical distribution; throughout Malaysia. (3,4,6)

#### TAXONOMICAL CLASSIFICATION

**Botanical Name**: Boerha aviadiffusa L.<sup>(6,9)</sup> **Family**: Nyctaginaceae<sup>(6)</sup> rubaceae<sup>(4,9)</sup>

**SubFamily:** rubioidiae (4) **Kingdom:** plantae<sup>(4)</sup> **Phylum:** angiosperms<sup>(4)</sup>

Class: Magnoliopsida<sup>(6)</sup> dicotyledeonae<sup>(4)</sup>

**Subclass:** aasteridaen<sup>(4)</sup>  $\textbf{Division} \colon \textbf{Magnoliophyta}^{(6)}$ 

**Order**: Caryophyllales<sup>(6)</sup> gealentianes<sup>(4)</sup> **Genus:** Boerhaavia <sup>(6)</sup>oldenlandia <sup>(4,9)</sup> **Species:** B. diffusa<sup>(6)</sup> corymbosa<sup>(4,9)</sup>

#### PLANT DESCRIPTION

#### Stem

It is greenish purple in colour, stiff, slender, cylindrical, swollen at the nodes ends, minutely pubescent, prostrate divaricately branched, often more than a meter long. Ascending, 4-10 cm long. (6)

#### Root

Roots are well developed, fairly long, somewhat tortuous, cylindrical, 0.2-1.5 cm in diameter, yellowish brown to brown in the colour, surface soft to touch but rough due to minute longitudinal striations and



CLIMATE CHANGE AND ITS EFFECT ON ENVIRONMENT, FOOD & SOCIETY

15-16 June 2021

root scars, short, no distinct odour, slightly bitter, sweet, pungent. The roots are stout and fusiform with a woody root stock. It has a large root system bearing rootlets. The tap root is tuberous, cylindrical to narrowly fusiform to conical It is thick. These roots contained 0.15% alkaloid punarnavine. Increase in levels of indole- acetic acid (IAA) in MS medium reduced the number of roots regenerated from the leaf segment, their length and alkaloid content Post of the leaf segment.

#### Leaves

Opposite in unequal pairs, larger ones 25-37 mm long and smaller ones 12-18 mm long ovate-oblong or suborbicular, apex rounded or slightly pointed, base subordinate or rounded, green and glabrous above, whitish below, margin entire or sub-undulate, dorsal side pinkish in certain cases, thick in texture, petioles nearly as long as the blade, slender. The shape of the leaves varies considerably - ovate-oblong, round, or subordinated at the base and smooth above. Margins of the leaves are smooth, wavy, or undulate. The upper surface of the leaves are green, smooth, and glabrous, whereas it is pinkish white and hairy beneath. Leaves are up to  $5.5 \times 3.3 \text{ cm}^2$  in area.  $^{(9)}$ 

#### **Flowers**

Flowers are minutely small, pink coloured nearly sessile or shortly stalked, 10-25 cm, in small umbrellas, arranged on slender long stalks, 4-10 corymb, axillary and in terminal panicles, bracteoles, small, acute, perianth tube constricted above the ovary, lower part greenish, ovoid, ribbed, upper part pink, funnel-shaped, 3 mm long, tube 5 lobed, stamen 2-3.<sup>(6)</sup>. Usually fascicledor sub umbellate on the ultimate branchlets, pink, and about 1.5 mm long. A perianth is present in the place of a calyx and corolla, which is tubular in shape, the tubebeing short and narrow at the base and funnel-shaped at the top and constricted above the ovary. There are five lobes, which are small and acute. Two or three stamens are present and are slightly exserted. The stigma is peltate.<sup>(9)</sup> In pendunculate, glomerulate clusters arranged in slender, long stalked, axillary or terminal corymbs

#### Fruit

One seeded nut, 6 mm long clavate, rounded, broadly and bluntly 5 ribbed, viscidly glandular. (6) The achene fruit is detachable, ovate, oblong, pubescent, five-ribbed and glandular, anthocarpous, and viscid on the ribs. Fruit is glandular, narrowly oblongobovoid, about 3 mm long. about 3 mm long. These are hermaphrodite, pedicellate, and white, pink, or pinkish-red in color. Bracts are deciduous and involucrate. (9) Fruiting Throughout the year in Indian conditions Ovoid or sub-ellipsoid, rounded above, slightly cuneate, below, broadly and bluntly 5-ribbed, very glandular throughout (3)

#### TRADITIONAL USES

Each part has a different therapeutic value and must be prepared in its own way for maximum benefits. This plant rejuvenates liver, male reproductive system and other organ system, detoxifies liver and skin; aphrodisiac; increases libido, erection and quality and quantity of semen; reduces cough, asthma etc. It is used in Vajikarana preparations. This plant cleanses the kidneys and helps to get rid of renal calculi (kidney stones). Mainly, the roots and the whole plant is used for the medicinal purpose, externally punarnava is used for alleviate the pain and swelling. The fresh juice of its roots instilled into eyes, mitigates the ailments of the eyes like night blindness and conjunctivitis. The paste applied on the wounds, dries up the oozing. Internally, punarnava is beneficial to treat a wide range of diseases. Punarnava is the most commonly used and the best herb to alleviate swelling, due to its potent diuretic property. It boosts up the filtration, rejuvenates the renal functions and takes out the excessive fluids and Kelda by augmenting the urinary output. The sesame oil, medicated with punarnava is very useful as an adjunct to operating enemas in the treatment of ascites of vata type aflatulence. In large doses, punarnava acts as a purgative. Punarnava effectively reduces fever, especially in malaria. The decoction of rasna, sunthi and punarnava is the best panacea for rheumatic swollen joints, as rasna alleviates the pain and vata, sunthi destroys ama and punarnava reduces the swelling. Punarnava enhances the quality of 6 of the 7 categories of bodily tissues, including nutrient plasma (Rasa Dhatu), blood (RaktaDhatu), muscle (MamsaDhatu), fat (MedaDhatu), bone marrow and nerves (MajjaDhatu), and reproductive fluids (ShukraDhatu). (6)



CLIMATE CHANGE AND ITS EFFECT ON ENVIRONMENT, FOOD & SOCIETY

15-16 June 2021

#### CONCLUSION

Oldenlandia corymbosa is an interesting example of a plant used in traditional medicine for many years and the reported phytochemical and pharmacological studies supports its traditional uses and proved to be useful for clinical commercial studies. The multiple benefits of *Boerhaavia diffusa* made it a true miracle of nature. Numerous studies have been conducted on different parts of *Boerhaavia diffusa* plant has not yet developed as a drug by pharmaceutical industries. A detailed and systematic study is required for identification, cataloguing and documentation of plants, which may provide a meaningful way for the promotion of the traditional knowledge of the herbal medicinal plants.

#### **REFERENCES**

- 1. Rui Chen, Jingyu He, Xueli Tong, Lan Tang and Menghua Liu. The Hedyotis diffusa Willd. (Rubiaceae): A Review on Phytochemistry, Pharmacology, Quality Controland Pharmacokinetics, Molecules journal 2016, 21, 710; iwww.mdpi.com/journal/molecules.
- 2. Khushbu Sharma and Mahendra Sahai, Chemical constituents of Boerhavia diffusa leaves, Journal of Medicinal Plants Studies 2017; 5(4): 166-169.
- 3. AR Mahesh, Harish Kumar, Ranganath MK and Raviraj Anand Devkar, Detail Study on Boerhaavia Diffusa Plant for its Medicinal Importance- A Review, Research Journal of Pharmaceutical Science Res. J. Pharmaceutical Sci.Vol. 1(1), 28-36, September (2012), Available online at: www.isca.in
- 4. Tanvi Patel, Vineet Jain and Rajesh Dodia, Oldenlandia corymbosa L.: A Phytopharmacological review, International Journal of Phytopharmacy, Vol. 4 (3), pp.79-82, May-Jun 2014.
- 5. G R Juna Beegum, S Suhara Beevy, V S Sugunan, Natural Antioxidant Activity of Boerhavia diffusa L., International Journal of Pharmacognosy and Phytochemical Research 2016; 8(1); 8-13
- 6. Laxmi Banjare, Anand kumar Prasad and M.L. Naik, Boerhaavia diffusa from Traditional Use to Scientific Assessment- A Review International Journal of Pharmaceutical & Biological Archives 2012; 3(6):1346-1354 iwww.ijpba.info.
- 7. Rituparna Nandi Phytochemical and Biological Importance of Boerhavia diffusa: A Plant of Ethnopharmacological knowledge, International Journal of Pharma Sciences and Research (IJPSR) iRajat GhoshVol 7 No 03 Mar 2016.
- 8. Emblica Officinalis, Terminalia Chebula, Terminalia Bellirica, Withania Sominifera, P. K. Praveen Kumar, M. Swarnalakshmi And M. Sivanandham, phytochemical Analysis of Boerhaavia Diffusa, World Journal of Pharmaceutical Research, Vol 4, Issue 05, 2015, 1747-1756.
- 9. Krishna Murti, Mayank A. Panchal, Vijay Lambole, Pharmacological Properties of Boerhaavia Diffusa A Review, Volume 5, Issue 2, November December 2010.



CLIMATE CHANGE AND ITS EFFECT ON ENVIRONMENT, FOOD & SOCIETY

15-16 June 2021

#### JAYANTI (SESBENIA GRANDIFLORA) : AN ALL-ROUND TREE

23

#### Dr. RACHNA PANDEY

Associate Professor, Department of Botany Govt. M.H. College of Home Science, Jabalpur (M.P.) Email: rachnapandey093@gmai.com

The history of herbal medicines are as old as human civilization. Sesbania sesban Linn. (fabaceae) is to be found in all geographical plains of India and is commonly are known to be Jayanti. The leaves of Sesbania Sesbanhastra are been designed as a purgative, demulcent, maturant, Anthelmintic and for also for all inflammation and related pains. It a herb which is used in traditional system of medicine to carry all the leaves of Sesbania grandiflora have been used in local traditional medicine since ancient times. The various traditional medicinal plants are casted in the treatment of diabetes mellitus and many other diseases since past decade. The antioxidant property of Agati is due to the presence of phytochemical constituents making it a potent anticancer and hepatoprotective agent. In India, we are using plants and herbs as the basic source of medicine as they are very rich in medical content. Sesbani sesban Linn., commonly known as 'Egyptian Susan' is one of the six species of genus Sesbania that is commonly found in tropical region of India. The plant is grown due to its property of nitrogen fixing ability and as wind shades. (1) Small trees are mostly seen in the India or Southeast Asia and needs hot and humid tropical climate areas in the world. In Australia and India, plantations have attained heights of about 8m in under 3 years. Sesbania is grown as a cover crop and green manure in the summer months. When the process of growing cover of the crop or the plant the soil incorporation is an important factor in case of the sesbania it does well incorporation while becomes green or soon after flowering for the purpose of soil improvement. The major plus point obtained from growing Sesbania is the addition of organic matter that is needed to be added in the desert soils. During the breakdown of organic matters by microorganisms, compounds are formed which are resistant to decomposition – such as gums, waxes and Resins. The trees are useful in the forage, firewood, pulp and paper, food, green manure and landscape decoration. The phytochemicals are mostly important resources for medicinal uses. The plant products are becoming more popular than the synthetic drugs due to the property of low toxicity and long standing experience of exposure of these drugs in ethnic medicine system like Ayurveda. It is cultivated as an ornamental plants, grows wild in hedges and shady forests. (3) The leaves are widely used in detoxification process of manacle. S. grandflora leaves are highly nutritious and have been shown to contain significant amounts of proteins, fat, carbohydrates, fiber, and minerals such as iron, calcium, and phosphorus. The new grown leaves are edible and quite often used as a part of the meals. In the rural areas of the Tangail district of Bangladesh, the villagers use it as a remedy for diarrhea. Oral administration of crude ethanolic extracts of Sesbania grandiflora reduces the number and duration of defecation episodes. (4) Nutraceuticals are the emerging era in the treatment and prevention of cancer, neurodegenerative diseases, cardiovascular diseases, and diabetes mellitus. In 2014, WHO reported the global prevalence of diabetes mellitus was estimated 9% among adult and 1.5 million deaths. (5) The whole plant parts from the top to the bottom of Sesbani grandiflora posses different therapeutic values. They also play a role in the preparations of different dosage forms such as paste, cream, powder, tablets, capsules, tincture, extracts, and tonic. Steamed flowers are used as a traditional Indonesian dish. (6) It was certainly introduced into the Philippines. This tree occurs also in India to the Mascarene Islands, through Malaya to tropical Australia, and is planted in other tropical countries<sup>(7)</sup> It is well adapted to hot, humid environments and does not grow well in the subtropics particularly in areas with temperatures below about 100C. (8) Wound healing involves various steps like coagulation, formation of granulation tissue, coagulation and acquisition of wound strength. (9)



CLIMATE CHANGE AND ITS EFFECT ON ENVIRONMENT, FOOD & SOCIETY

15-16 June 2021

#### **SYNONYMS**

Robinia grandiflora (L), Aeschynomene grandiflora (L), Agati grandiflora(L.)  $^{(6)}$ Sesban grandiflora Poir (7)

#### **COMMON NAMES**

Australian Corkwood tree, Tiger Tongue, West Indian Pea, White Dragon Tree. (6)

Arabic: Sesaban Bengali: Jainti, Jayant

Burmese: Yay-tha-kyee, Yethugyi (10) Chamorro: caturay, katurai. (7)

English: Common sesban, Egyptian rattle pod, Frother, River bean, Sesban, Sesbania, Corkwood tree,

Scarlet wisteria, Sesban, Vegetable hummingbird

French: Agati a grandesfleurs. (10)

Hawaiian:Ohaike'oke'o. (7) Hindi: Jainti, Jait, Rawasan Indonesian: Janti, Jayanti, Puri

Javanese: Janti

Luganda: Mubimba, Muzimbandeya<sup>(10)</sup>

Marathi: Hadga Palauan: Katurai. Samoan: Sepania. (7)

Sanskrit: Jayanti, Jayantika

Spanish: Añilfrancés, Tamarindillo (10) Tahitian: Afai, Ofai, Ouai, Oufai.

Tamil: Agathi, Agati<sup>(7)</sup>, Champai, Chithagathi, Karunchembai

Thai: Sami, Saphaolom Vietnamese: Dien-dien<sup>(10)</sup>

#### MORPHOLOGICAL CHARACTERS

S. grandiflora is a small, erect, fast-growing perennial (4-5 m in just 6 months), and sparsely branched tree that reaches an average height of about 10-15 m and a diameter up to 12 cm (fig. 1A). The leaves are pari-pinnately compound up to 15-25 cm long with 20-50 leaflets in pairs, dimensions 12-44x5-15 mm, oblong to elliptical in shape and opposite arrangement. Single leaflet is 2-4 cm long and 10-15 mm in breadth, linear, oblong, mucronate, deciduous, stipulus lanceolate orsetaceous deciduous (fig. 1B-C) .The bark is light gray, corky and deeply furrowed and the wood is soft and white (fig. 1D). The flower clusters hanging at the leaf base. They are fleshy with 2-5 large or giant showy white petals. They are 7.5-10.0 cm long with short axillary racemes, curved about 3 cm wide before opening. Flowers are arrangement to pea flowers with five petals that are differentiated into a standard, wing, and keel petals. The standard petal of the flowers is seen usually upright, the wing of the petals spread out on opposite if the flower and the keel is when observed was found to be boat-shaped and in this species is curved down and away from the flower. The Fruit, The fruit looks like flat, long and thin green beans. Pod looks like sub-cylindrical, straight or slightly curved up to 30-45 cm long and 5-8 mm wide, strawcolored or reddish-brown, containing from 15-50 pale-colored seeds. Seed: The seed is 3-4.5 mm x 2 mm x 2 mm, sub-cylindrical or bean like, elliptical, olive-green or red brown, 6-8 in a pod. There are 55-80 seeds per gram.

#### **MEDICINAL USES**

The following are the few medicinal uses of the plant Sesbania grandiflora used in the various field of medicine -



CLIMATE CHANGE AND ITS EFFECT ON ENVIRONMENT, FOOD & SOCIETY

15-16 June 2021

- In Ayurveda, it can act as a remedy for various infections and diseases.
- Fresh leaves are used as an ailment for migraine, sinusitis, rheumatism, arthiris, gout and wound healing.
- Leaves are also used as tonic or paste to treat oral and throat infections.
- The juice extracted from the flowers of *Sesbania* grandiflora are used for treating nightbliness, headache and constipation.
- Bark is used to treat diarrhea, small pox, malaria, eruptive fever and gonorrhea.
- The roots of red flowered variety *Sesbania* grandiflora can act as remedy to cure the rheumatism.
- The oil of *Sesbania* grandiflora seed has anthelmintic activity. (6)
- Pods pale yellow, linear, usually 10-20 cm long, cylindrical or compressed, rarely oblong; up to 40 seeds are found in a pod; seeds oblong or sub quadrate, brown or dark green mottled with black.
- The leaves and tender branches of *sesban* are high in protein content (20-25% crude protein) and have high digestibility when consumed by ruminants, such as cattle and goats. Particular Anti-nutritional factors are found to be present in *sesban* fodder. Feeding *sesban* fodders to monogastric animals (such as chickens, rabbits, and pigs) is not recommended.
- Reports of feeding *sesban* to ruminant's conflict:-Trials in Australia feeding *sesban* to heifers showed live weight gains, but trials with young goats in Samoa found a lack of weight gain. Till the further research gives a clear guideline caution should be followed in feeding ruminants with *sesban* fodder at more than 10-20 percent of diet.

#### TRADITIONAL USES

In the Folk Medicine it is resorted to be aperient, diuretic, emetic, emmenagogue, febrifuge, laxative, and tonic. Agati is a commercially used remedy for bruises, catarrh, dysentery, eyes, fevers, headaches, smallpox, sores, sore throat, and stomatitis many more diseases. Different parts of these plants are used in Siddha system of Indian traditional medicine for the treatment of the various ailments including anemia, bronchitis, fever, headache, ophthalmia, nasal catarrh, inflammation, leprosy, gout and rheumatism In addition, S. grandiflora is mentioned as a potent antidote for tobacco and smokingrelated diseases. (7) The root-bark obtained from the bark of the red-flowered is useful in vitiated condition of vata and arthralgia. The bark has the astringent, cooling, bitter, tonic, anthelmintic and febrifuge properties. The scabies can be treated by the pounded bark. The juice of the bark is good for dyspepsia, diarrhea and gastralgia. The leaves are acrid, bitter, sweet, cooling, aperient, tonic and diuretic and contain a non-poisonous saponine like substance. The leaf juice is used is nasal catarrh, nyctalopia and cephalagia. Disinfestation of the mouth and throat and also in the stomatalgia can be cured btmy cheating the leaves. (5). The flowers possess a cooling, bitter, astringent, acrid and antipyretic. The juice of the flowers is applied to the eyes to cure the nyctalopia and is immensely used in the treatment of the intermittent fevers. The fruits are sweet, bitter, laxative and alexiteric and are useful in flatulent-colic, astringent, cooling, bitter, tonic, anthelmintic, febrifuge, cure scabies, dyspepsia, diarrhea and gastralgia, astringent, antipyretic, for nyctalopianaemia, emaciation and vitated conditions of tridosa. (2)

#### **OTHER USES**

Various medicinal uses for *Sesbania Sesban* has been mostly recorded in Africa and Asia. The leaves and flowers are used in the medicinal poultices and teas, which are said to possess an effect of astringency, or contraction of body tissues. Gum production from the bark is use of the tree. leaf of *Sesbani Sesban* has traditionally been used as purgative, demulcent, maturant, anthelmintic and for all pains and inflammation.

#### CONCLUSION

Medicinal plants or ethno medicines are in practice from Ancient times in many cultures and *Sesbania grandiflora* is one among them. As the pharmacologists are looking forward to develop new drugs from



CLIMATE CHANGE AND ITS EFFECT ON ENVIRONMENT, FOOD & SOCIETY

| 15-16 June 2021 |

natural sources, development of modern drugs from *Sesbania grandiflora* can be emphasized for the control of various diseases. In recent years, ethno medicinal studies received much response as thus leads to the numerous little known and unknown medicinal qualities seen in the plant parts. The new trend of the antimicrobial drug preparation will help to be an alternative medicine for the novel synthetic drugs.

#### **REFERENCES**

- 1. Usman MRM, Shital BP, Shwetal SP, Rajshri S P, Sesbaniasesban Linn.: An overview, International Journal of Pharmacy & Life Sciences: (2013), Vol. 4, Issue 5: 2644-2646
- 2. Dayananda B, Jaya D, A Review on Pharmacological Activity of Sesbania grandiflora Linn, Columbia Journal of Pharmaceutical Sciences, 2014, 1, 40-43
- 3. Arunabha M, Nayak S, Phytochemical and Preliminary Toxicity Study of Sesbania grandiflora (Linn.) Flowers, International Journal of Biomedical and Advance Research.:(2011), 2 11, 445-447.
- 4. Nafisa BA, Azima SJ, Mohiuddin AK, Medicinal Properties of the Sesbania grandiflora Leaves, Shah AK, Zubair KL, World University of Bangladesh, Ibnosina Journal of Medicine and Biomedical Sciences.:2016, 8, 6, 273-277 (www.ijmbs.org)
- 5. Kanitta J, Wannee J, Sesbania Grandiflora: New Nutraceutical Use As Antidiabetic, International Journal of Pharmacy and Pharmaceutical.: 2015:Vol 7, Issue 7, 26-29
- 6. Janani M, Aruna A, A Review on Neutraceutical Value of Sesbania grandiflora (Agati)World Journal of Pharmaceutical Research .: 2017Volume 6, Issue 7, 804-816,
- 7. Vijay D. W, Kalpana V. W, Yogyata N. T, Shubhangi A. S, Vijay D. Wagh et al. / Journal of Pharmacy Research.: 2009, 2(5), 889-892.
- 8. Abbs F R, Rexin N, Phytochemical study on Sesbania grandiflora, Journal of Chemical and Pharmaceutical Research.: 2013, 5(2):196-201.
- 9. Aijaz .A.S, Zaferuddin S, Siddiqui A.R, Pratapwar AS, Sameer S, Wound healing activity of Sesbania grandiflora Linn flower ethanolic extract using excision and incision wound model in wistar rats, International Journal of Pharm Tech Research CODEN (USA).:2011: 3,2,896-897
- 10. Pravin G, Priti G, Anjum S, Shakil S, Shahnavaj K M, Sesbaniasesban Linn: A Review on Its Ethnobotany, Phytochemical and Pharmacological, Asian Journal of Biomedical and Pharmaceutical Sciences.:2012:Volume 2, Issue 12, 11-13.

#### INNOVATIVE AND CURRENT ADVANCES IN AGRICULTURE AND ALLIED SCIENCES

19-21 JULY 2021

Souvenir & Conference Book (ICAAAS-2021)



**Organized By** 

Society for Scientific Development in Agriculture and Technology MEERUT (U.P.) INDIA

In Collaboration witth





BAU, Ranchi



IGKV, Raipur Jharkhand, INDIA Chhattisgarh, INDIA



SKRAU. Bikaner Rajasthan, INDIA





UAHS, Shivamogga Astha Foundation Karnataka, INDIA Meerut (UP) INDIA

#### **International Web Conference on**

# INNOVATIVE AND CURRENT ADVANCES IN AGRICULTURE & ALLIED SCIENCES (ICAAAS-2021)

# SOUVENIR & CONFERENCE BOOK

ISBN NO: 978-93-91057-31-2

**Chief Editor** 

Dr. S.P. Singh

Scientist Plant Breeding, CSAUAT-ARS, Kalai, Aligarh (U.P.) India

#### Organized By:



# Society for Scientific Development in Agriculture & Technology, Meerut (U.P.) INDIA

#### In Collaboration with:



UAHS, Shivamogga, Karnataka, INDIA



CSAUAT Kanpur (UP) INDIA



IGKV Raipur (CG) INDIA



SKRAU Bikaner (Raj.) INDIA



BAU Ranchi (JH) INDIA



Astha Foundation Meerut (UP) INDIA



#### International Web Conference on Innovative and Current Advances in Agriculture & Allied Sciences (ICAAAS-2021) during 19-21 July 2021



#### **CONTENTS**

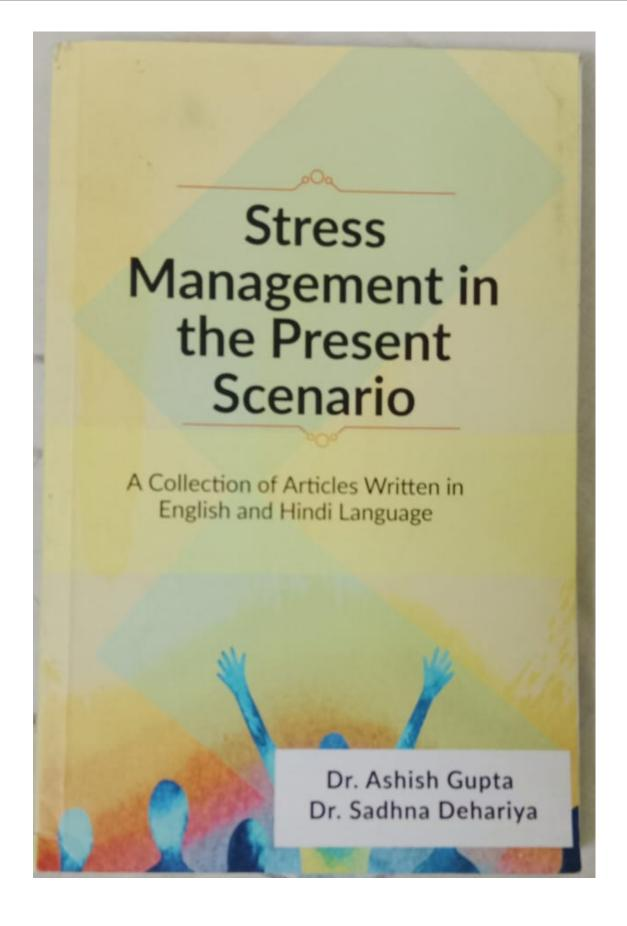
Invit		
111 4 10	ed/Lead Papers/Book Chapters	
1.	Innovative and current advances in agriculture and allied sciences (ICAAAS-2021)	1-3
	S.P. Singh, Angad Prasad, Brajendra, B.V. Tembhurne, Y.K. Singh, Anil Kumar, P.B. Singh, S.C. Gaur, Suresha K.B., Brijendra Singh, Netrapal Malik and Sudhir Kumar	
2.	Status of Aquaculture Production and biodiversity status, and Impact of COVID 19 on Aquaculture and Fisheries	4-5
	Binay Kumar Chakraborty	
3.	Climate Change and its Impacts on Aquaculture in Nepal	6-7
	Dilip K. Jha and Ajay K. Pandey	
4.	Women in Science	8
	Chamindri Witharana	
5.	Use of biotechnology and gene editing in crop improvement and where we are in India	9-10
	Bijendra Pal and S.P. Singh	
6.	Impact of <i>Parthenium hysterophorus</i> (Gajarghas) weed on the Biodiversity of Local flora in Bundelkhand Region and its Ecofriendly control by <i>Zygogramma bicolorata</i>	11-15
	Ramesh Chandra Tripathi	
7.	How far the Agroforestry Practices can address the emerging Challenges of Climate Change, Biodiversity Conservation, Food security and Livelihood Improvement in India	16-18
2	S.L. Swamy	40.00
8.	Trends in agronomic innovations for maximizing crop potential in Semi Arid Tropics of India	19-22
	B.M. Chittapur and Umesh M.R.	
9.	Innovation of Plastic Gadgets and Systems for Use in Freshwater Aquaculture and Fish Marketing B. C. Mohapatra	23-25
9.	Innovation of Plastic Gadgets and Systems for Use in Freshwater Aquaculture and Fish Marketing B. C. Mohapatra	23-25
9.	Innovation of Plastic Gadgets and Systems for Use in Freshwater Aquaculture and Fish Marketing <b>B. C. Mohapatra</b>	23-25
10.	Common Molecular Markers of Multidrug-Resistant (MDR) Bacteria  Anu Rahal and Amit Kumar	25-28
11.	Pig farming: A tool to address the agrarian crisis in the front runners states of green revolution in India  Yashwant Singh and Amit Sharma	29-32
12.	Millets-21st Century Smart food crops	33-37
	Ashoka P., Mahantesh B. Nagangoudar, Sunitha N.H. and Priya	
13.	Strategies for Management of Acaricide Resistance in Cattle Ticks  Stuti Vatsya and Rajeev Ranjan Kumar	38-43
14.	Influenceof High Temperature on Indian Mustard Cropandbreeding for Heattolerance Sandeep Kamdi, Milind Meshram, Ankush Sapkal, Sharad Bhure and Ambadas Ade	44-47
15.	Seed treatment : an effective crop vaccination strategy for stress management Sangita Sahni, Bishun Deo Prasad and S.P. Singh	48-49
16.	Integrated management approaches for early blight of tomato and their effect on crop growth AND yield parameters	50-52
17.	S.K. Biswas  Bovine Anaplasmosis: current status, diagnosis and control measures	53-55



#### International Web Conference on Innovative and Current Advances in Agriculture & Allied Sciences (ICAAAS-2021) during 19-21 July 2021



18.	Role of medicinal and aromaticplants in diversification of traditional cropping system	56-60
	Kaushal Kumar and R.K. Yadav	
19.	Eco-friendly seed treatment technologies for augmentation of germination and seedling growth of tree species	61-62
	Shyamrao Kulkarni, Satyanarayan Rao and B.K. Desai	
20.	Prospects of Hybrid Pigeonpea for Breaking Yield Plateau in Indian Agriculture	63-67
	Milind P. Meshram and Sandeep R. Kamdi	
21.	Global Climate change: Scenario and challenges Global Climate Change Its Impact on Food Security and Agriculture	68-72
Ì	Brij Nandan, Rakesh Kumar, Akhil Verma and Monika Banotra	
22.	Cultivation and Economics of Oyster Mushroom (Pleurotus Spp.)	73-78
	Satya Pal Singh	
23.	Nutritional and Food Security: Way Ahead	79-81
	Aman Verma, Devendra Singh and Sunil K. Singh	
24.	Impact of tillage practices on insect-pest and their natural enemies in rice-wheat cropping system	82-84
	Dhinu Yadav and Rohit Rana	
25.	Issues and suggestions in Animal Husbandry Sector	85-87
	Prakashkumar Rathod and Vijaykumar N.	
26.	Emergence of black fungus and the covid-19 pandemic	88-90
	Avneesh Kumar, Simranjeet Kaur and Harwinder Kaur*	
27.	Ethnomedicinal uses of resurrecting herb 'Sanjeevani'	91-93
	Dr. Manjulata Sahu	
28.	Tulsi : A Herb for All Reasons	94-97
	Dr. Rajni Nigam	
29.	Putranjiva : The child life tree	98-100
	Dr. Rachna Pandey	
30.	Butterflies and their Contribution	101-103
	Dr. Rita Bhandari, Mrs. Shraddha Khapre and Dr. Arjun Shukla	
31.	Medicinal Plant : Sarpgandha	104-107
	Dr. Rita Bhandari and Dr. Arjun Shukla	
32.	Ocimum sanctum linn. (Tulsi): An Overview	108-111
	Dr. Neetu Soni	



#### Dr. Reena Bhairam

**Book Chapter** 

A study on stress management amongst private school teachers, affected by financial crisis due to Covid-19 pandemic







एए-10/24, कृष्णा शरार, विजय धीक के पास, विल्ली - 110051 फोन: +91-11-4579530, +91-9899073222 है मेल: info@booksnrade.coin, booksarcade.pub@gmail.com वेबसाइट: www.booksarcade.coin





गृह प्रबंधन नियोजन के महत्व

डॉ. आरती मल्हौरिमया चद्रकाता मौय

डॉ. आरती मल्हौसिया चंद्रकांता मौर्य





# डॉ. साधना केशरवान

प्राध्यापक, प्राणी शास्त्र एम.एससी., पी.एच–की, एफ.एल.एससी शासकीय मो. ह. गृह विज्ञान एवं विज्ञान महिला महाविद्यालय, जबलपुर (म.प्र.)

नम्बा क्रपायन

प्रथाम सस्करण

नर्मदा रुपायन

जिससे स्वर्गीय वेगड़ जी ने अपनी स्वीकृति व आशींवाढ़ प्रदान कर प्रकाशन हेतु प्रेरित किया था। उसी आशींवाद का डॉ. साधना केशरवानी, शा.मो.ह.गृहविज्ञान एवं विज्ञान महिला महाविद्यालय एस.सी., पी.एच.डी., एफ.एस.एस.एस.सी (FSLSC) की उपाधि अर्जित की है। 1990-93 वर्ष तक आप रानी साँइस एकेडमी, नई दिल्ली द्धारा सन् 2011 के एन्वायरमेंट ऑफ द ईयर अवार्ड से सम्मानित किया गया है। आपने लगभग ७० राष्ट्रीय एवं अर्तराष्ट्रीय संगोष्ठि/कार्यशाला/सेमीनार इत्यदि में प्रतिभागिता की है। आपने 15 शोधपत्रों का वाचन एवं 65 शोध पत्रों का राष्ट्रीय एवं अर्तराष्ट्रीय रिसर्च जर्नल्स में प्रकाशन किया है। आपने विभिन्न (06) कार्यशालाओं एवं राष्ट्रीय सेमीनार के आयोजन में आयोजक की भ्रामिका का निर्वाह किया है। आपके पास ०४ शोध छात्र पंजीकृत हैं जिसमें से 03 के शोध प्रबंध जमा हो चुके हैं। आपने बायोंटैकनोलॉजी विषय पर 02 एवं प्राणीशास्त्र विषय पर ०१ पुस्तक के लेखान कार्य के अतिरिक्त ०४ पुस्तकों में अध्याय लेखान का कार्य भी किया है। हिन्दी सहित्य में रहकर खरि होने के कारण आप कविताऐं भी लिखती हैं। माननीय वेगड़ जी की नर्मदा यात्रा वृताँत इतने हदय रर्मधी है कि लेखक ने उन यात्राओं पर मानसिक रूप से स्वयं को उपस्थित पाते हुए समीक्षात्मक कलम चलाने का छोटा सा प्रयास किया है जबलपुर में प्राणीशास्त्र विषय में प्राध्यापक एवं जैव प्रोद्योगिकी विषय की समन्वयक के रूप में कार्यरत हैं। आपने एम दुर्गावती विश्व विद्यालय में प्राणीशास्त्र विषय की बोर्ड ऑफ स्टडी की सक्यि सदस्य रही है। आपको नेशनल एन्वायरमें परिणाम है यह पुस्तक जो साढ़र माननीय अमृतलाल बेगड़ व माननीय श्रीमती काँता वेगड़ जी को समर्पित है।

## © Copyright Author

All rights reserved. No part of this book may be reproduced, stored in a retrieval system, or mechanical, magnetic, optical, chemical, manual, transmitted, in any form by any means, electronic, photocopying, recording or otherwise, without the prior written consent of its writer

# **डॉ. साधाना केशरवानी**

डॉ. साधना केशरवानी

FEBRUARY: 2019 ISBN: 978-9385304-47-7

UGC APPROVED
EDWIN GROUP OF JOURNAL
PUBLISHER

PRICE: 300/-

Edwin Group of

Dr. ARCHANA GUPTA

Gold Medalist

Professor

Professor
Department of Human Development
Govt. M.H. College of Home Science and
Science for Women, Jabalpur (M.P.)

Dr. Archana Gupta completed her Master of Science degree in Human Development from Govt M.H. College of Home Science Jabalpur with first division in 1983. She stood first and won three Gold Medals. Also, She gained her B.ed degree with highest distinction and achieved Gold Medal from Regional Education College, Jabalpur in 1984.

Dr. Gupta worked as Professor at Govt. M.H. College of Home Science Jabalpur till 1984 and become full professor in 2011 through direct recruitment. She has more than 19 Research publications at National and International level. She is currently board of Study's member in Rani Durgawati University, Jabalpur. She delivered several invited talks.

Dr. Gupta's game of interest is Badminton and represented R.D.V.V. team in her service life.

# © Copyright Author

All rights reserved. No part of this book may be reproduced, stored in a retrieval system, or transmitted, in any form by any means, electronic, mechanical, magnetic, optical, chemical, manual, photocopying, recording or otherwise, without the prior written consent of its writer.

EDWIN GROUP OF PUBLICATION 777 S Mathilda Ave. Apt # 254 Sunnyvale California Pin 94087 Usa INDIA:210 Rajul Landmark, Jabalpur, Madhya Pradesh 482001

FEBRUARY: 2019



Dr. ARCHANA GUPTA

ISBN: 978-93-85304-49-1 UGC APPROVED EDWIN GROUP OF JOURNAL

PUBLISHER PRICE: 300/-

# HAZARDS OF MICROWAVE

8 Mobile tower FIRST EDITION

**HAZARDS OF MICROWAVE & MOBILE TOWER** 



Dr. ARCHANA GUPTA



## Dr. NAMRATA SHRIVASTAVA M.Sc, Ph.D, F.S.L.Sc, F.A.B.R,

F.R.J.C.E.S, F.S.A.J.M.S Govt. M.H. College of Home Science & Science for Women, Jabalpur (M.P.) INDIA Faculty, Department of Zoology

Dr. Namrata Shrivastava completed her Master of Science degree in Zoology with specialization in Ichthyology from A.PS University Rewa with first division in 1996. Also, She gained her Ph.D. degree from A.PS. University Rewa in 2005.

Dr. Shrivastava worked as faculty in Govt. M.H. College Jabalpur till 2007 with 15 year teaching experience. She has awarded by 04 fellowships and more than 12 research publications at national and international level. She has attended about 25 conferences and delivered several invited

**SNAKEHEADS (Family: Channidae)** 

Faculty, Department of Zoology Govt. M.H. College of Home Science & Science M.Sc, Ph.D, F.S.L.Sc, F.A.B.R, F.S.A.J.M.S. for Women, Jabalpur (M.P.) INDIA Dr. VARSHA JAIN



Ichthyology from 1996 with first division in Barkatullah University Bhopal. Also, She gained her Ph.D. Dr. Varsha Jain completed her Master of Science degree Zoology with specialization degree from Barkatullah University in 2002.

Dr. Jain worked as faculty in Govt. M.H. College Jabalpur till 2009 with 17 year teaching experience. She has awarded by 03 fellowships and more than 18 research publications at national and international level. She has attended about 25 conferences and delivered several invited talks. She has also expert in SEM and TEM while working with AIIMS, New Delhi.

# © Copyright Author

manual, photocopying, recording or otherwise, without the prior written All rights reserved. No part of this book may be reproduced, stored in a retrieval system, or transmitted, in any form by any means, electronic, mechanical, magnetic, optical, chemical, consent of its writer.

EDWIN GROUP OF PUBLICATION 777 S Mathilda Ave.

Apt # 254 Sunnyvale California Pin 94087 Usa

Jabalpur, Madhya Pradesh 482001 INDIA: 210 Rajul Landmark

Dr. NAMRATA SHRIVASTAVA Dr. VARSHA JAIN EDWIN GROUP OF JOURNAL ISBN: 978-9385304-31-6

**AUGUST**: 2019 978-93-85384-31-6

**UGC APPROVED** 

PRICE: 300/-**PUBLISHER** 

Family: Channidae A Text Book of

**Dr. NAMRATA SHRIVASTAVA** Dr. VARSHA JAIN

> Edwin Group of ublications JGC APPROVED



Faculty, Department of Zoology Govt. M.H. College of Home Science & Science for Women, Jabalpur (M.P.) INDIA M.Sc, Ph.D, F.S.L.Sc, F.A.B.R, F.S.A.J.M.S.

A Text Book of

Dr. Varsha Jain completed her Master of Science degree Zoology with specialization in chthyology from 1996 with first division in Barkatullah University Bhopal. Also, She gained her Ph.D. degree from Barkatullah University in 2002.

THE CONTROLLED BREEDING & REARING OF FISH

Dr. Jain worked as faculty in Govt. M.H. College Jabalpur till 2009 with 17 year teaching experience. She has awarded by 03 fellowships and more than 18 research publications at national and international level. She has attended about 25 conferences and delivered several invited talks. She has also expert in SEM and TEM while working with AIIMS, New Delhi.

A TEXT BOOK OF PISCICULTURE





Dr. Namrata Shrivastava completed her Master of Science degree in Zoology with specialization in Ichthyology from A.P.S University Rewa with first division in 1996. Also, She gained her Ph.D. degree from A.P.S. University Rewa in 2005.

Dr. Shrivastava worked as faculty in Govt. M.H. College Jabalpur till 2007 with 15 year teaching experience. She has awarded by 04 fellowships and more than 12 research publications at national and international level. She has attended about 25 conferences and delivered several invited

### Copyright Author

recording or otherwise, without the prior written All rights reserved. No part of this book may be reproduced, stored in a retrieval system, or transmitted, in any form by any means, electronic, mechanical, magnetic, optical, chemical, manual, photocopying, consent of its writer.

EDWIN GROUP OF PUBLICATION Apt # 254 Sunnyvale California Pin 94087 Usa 777 S Mathilda Ave.

Jabalpur, Madhya Pradesh 482001 INDIA: 210 Rajul Landmark,



Edwin Group of ublications UGC APPROVED

Dr. NAMRATA SHRIVASTAVA Dr. VARSHA JAIN

278-93-8530A-32-3

EDWIN GROUP OF JOURNAL PUBLISHER PRICE: 300/-ISBN: 978-9385304-32-3 UGC APPROVED **AUGUST: 2019**